#### **Neural Networks**

Hopfield Nets, Auto Associators, Boltzmann machines
Spring 2024

#### HOPFIELD NETWORKS IS ALL YOU NEED

Hubert Ramsauer\* Bernhard Schäfl\* Johannes Lehner\* Philipp Seidl\*
Michael Widrich\* Thomas Adler\* Lukas Gruber\* Markus Holzleitner\*
Milena Pavlović<sup>‡,§</sup> Geir Kjetil Sandve<sup>§</sup> Victor Greiff<sup>‡</sup> David Kreil<sup>†</sup>
Michael Kopp<sup>†</sup> Günter Klambauer\* Johannes Brandstetter\* Sepp Hochreiter\*,<sup>†</sup>
\*ELLIS Unit Linz, LIT AI Lab, Institute for Machine Learning,

Johannes Kepler University Linz, Austria

†Institute of Advanced Research in Artificial Intelligence (IARAI)

#### **ABSTRACT**

We introduce a modern Hopfield network with continuous states and a corresponding update rule. The new Hopfield network can store exponentially (with the dimension of the associative space) many patterns, retrieves the pattern with one update, and has exponentially small retrieval errors. It has three types of energy minima (fixed points of the update): (1) global fixed point averaging over all patterns, (2) metastable states averaging over a subset of patterns, and (3) fixed points which store a single pattern. The new update rule is equivalent to the attention mechanism used in transformers. This equivalence enables a characterization of the heads of transformer models. These heads perform in the first layers preferably global averaging and in higher layers partial averaging via metastable states. The new modern Hopfield network can be integrated into deep learning architectures as layers to allow the storage of and access to raw input data, intermediate results, or learned prototypes. These Hopfield layers enable new ways of deep learning, beyond fully-connected, convolutional, or recurrent networks, and provide pooling, memory, association, and attention mechanisms. We demonstrate the broad applicability of the Hopfield layers across various domains. Hopfield layers improved state-of-the-art on three out of four considered multiple instance learning problems as well as on immune repertoire classification with several hundreds of thousands of instances. On the UCI benchmark collections of small classification tasks, where deep learning methods typically struggle, Hopfield layers yielded a new state-ofthe-art when compared to different machine learning methods. Finally, Hopfield layers achieved state-of-the-art on two drug design datasets. The implementation is available at: https://github.com/ml-jku/hopfield-layers

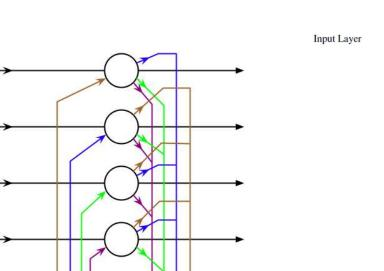
<sup>&</sup>lt;sup>‡</sup>Department of Immunology, University of Oslo, Norway

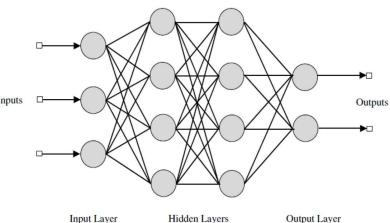
<sup>§</sup> Department of Informatics, University of Oslo, Norway

## Story so far

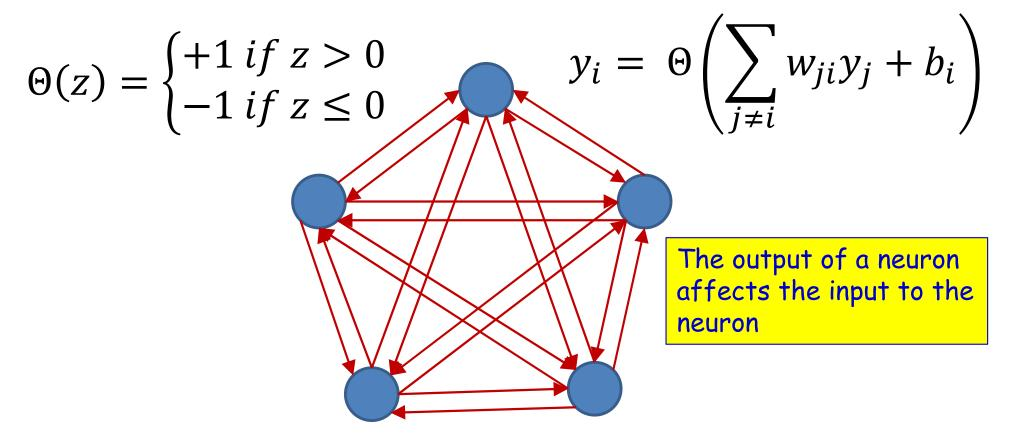
- Neural networks for computation
- All feedforward structures

But what about...



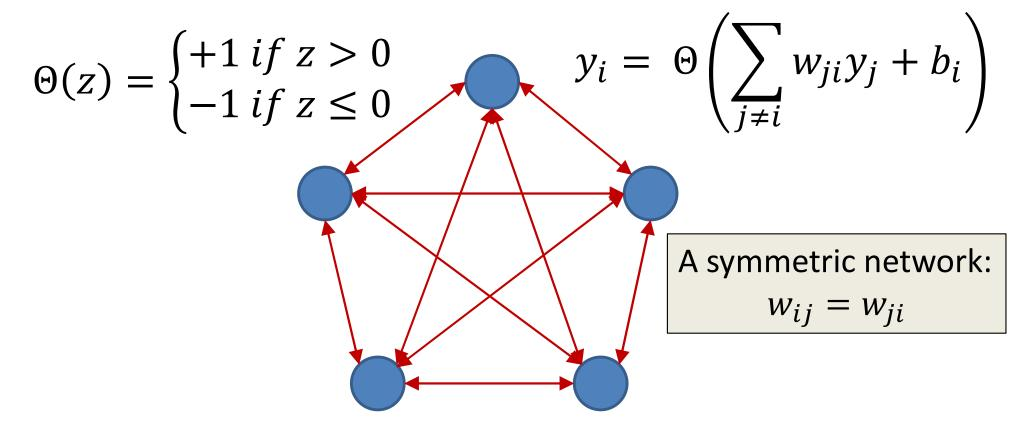


#### **Consider this loopy network**



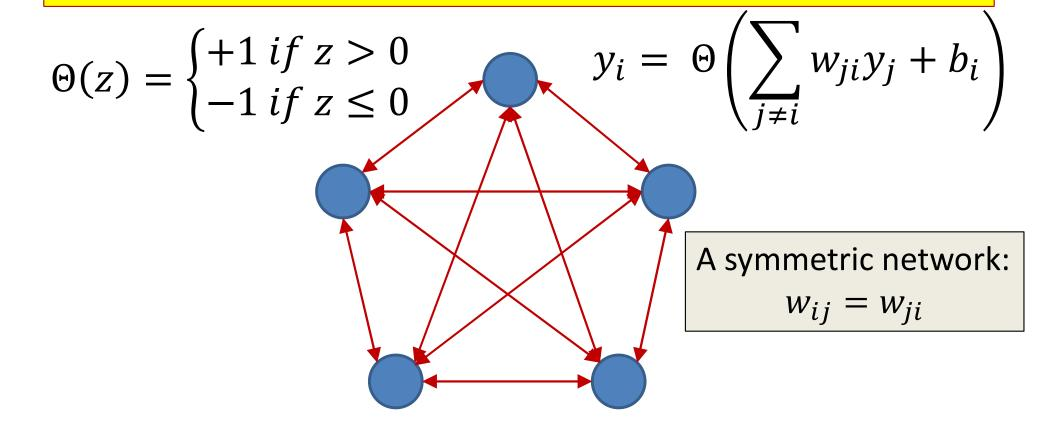
- Each neuron is a perceptron with +1/-1 output
- Every neuron receives input from every other neuron
- Every neuron outputs signals to every other neuron

#### **Consider this loopy network**

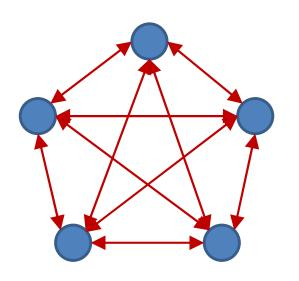


- Each neuron is a perceptron with +1/-1 output
- Every neuron receives input from every other neuron
- Every neuron outputs signals to every other neuron

#### **Hopfield Net**



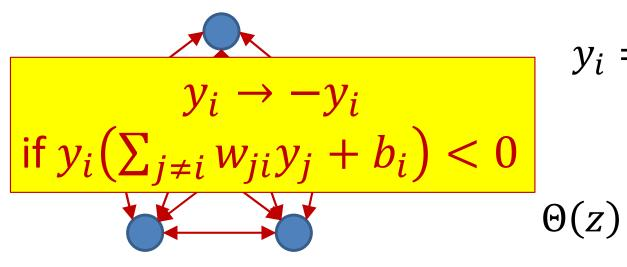
- Each neuron is a perceptron with +1/-1 output
- Every neuron receives input from every other neuron
- Every neuron outputs signals to every other neuron



$$y_i = \Theta\left(\sum_{j \neq i} w_{ji} y_j + b_i\right)$$

$$\Theta(z) = \begin{cases} +1 & \text{if } z > 0 \\ -1 & \text{if } z \le 0 \end{cases}$$

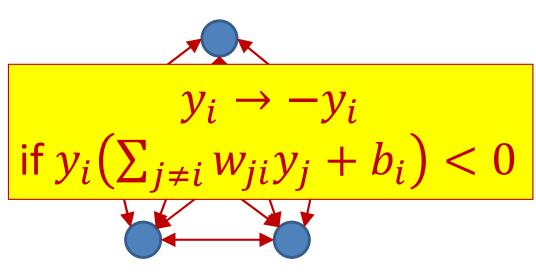
- At each time each neuron receives a "field"  $\sum_{j 
  eq i} w_{ji} y_j + b_i$
- If the sign of the field matches its own sign, it does not respond
- If the sign of the field opposes its own sign, it "flips" to match the sign of the field



$$y_i = \Theta\left(\sum_{j \neq i} w_{ji} y_j + b_i\right)$$

$$\Theta(z) = \begin{cases} +1 & \text{if } z > 0 \\ -1 & \text{if } z \le 0 \end{cases}$$

- At each time each neuron receives a "field"  $\sum_{j \neq i} w_{ji} y_j + b_i$
- If the sign of the field matches its own sign, it does not respond
- If the sign of the field opposes its own sign, it "flips" to match the sign of the field



$$y_i = \Theta\left(\sum_{j \neq i} w_{ji} y_j + b_i\right)$$

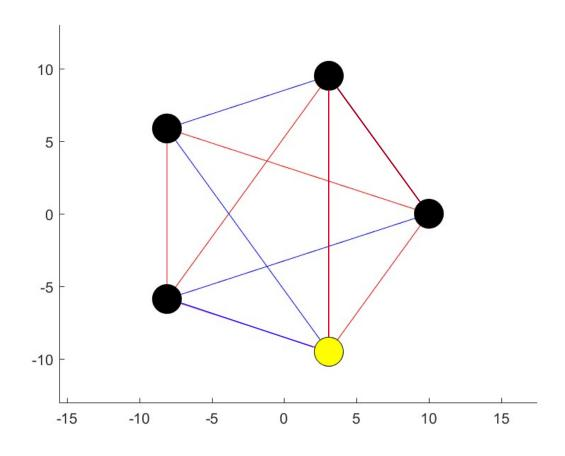
$$\Theta(z) = \begin{cases} +1 & \text{if } z > 0 \\ -1 & \text{if } z \le 0 \end{cases}$$

A neuron "flips" if weighted sum of other neurons' outputs is of the opposite sign to its own current (output) value

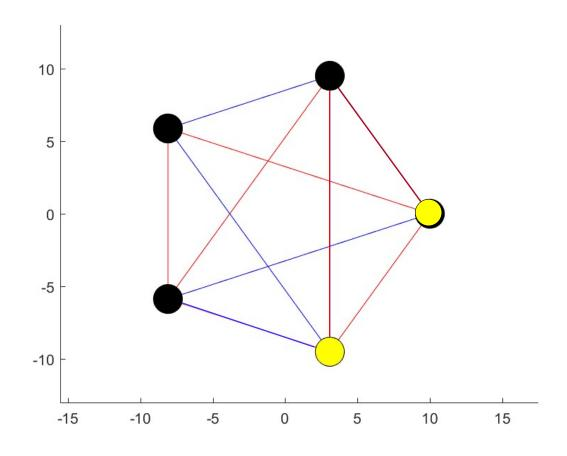
But this may cause other neurons to flip!

es a "field"  $\sum_{j\neq i} w_{ji} y_j + b_i$ s own sign, it does not

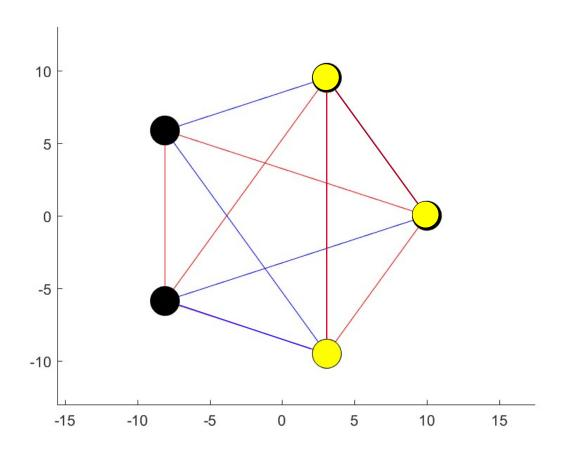
 If the sign of the field opposes its own sign, it "flips" to match the sign of the field



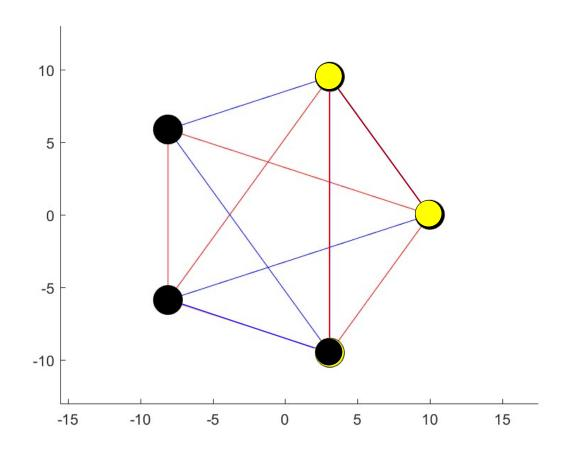
- Red edges are +1, blue edges are -1
- Yellow nodes are -1, black nodes are +1



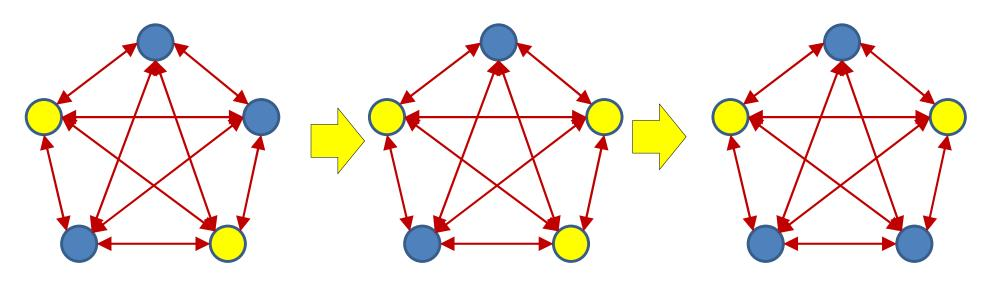
- Red edges are +1, blue edges are -1
- Yellow nodes are -1, black nodes are +1



- Red edges are +1, blue edges are -1
- Yellow nodes are -1, black nodes are +1



- Red edges are +1, blue edges are -1
- Yellow nodes are -1, black nodes are +1

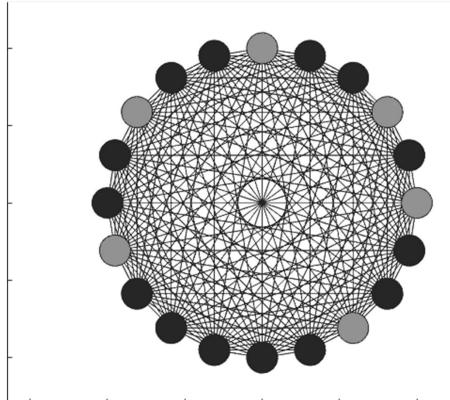


- If the sign of the field at any neuron opposes its own sign, it "flips" to match the field
  - Which will change the field at other nodes
    - Which may then flip
      - Which may cause other neurons including the first one to flip...
        - » And so on...

## 20 evolutions of a loopy net

$$\Theta(z) = \begin{cases} +1 & \text{if } z > 0 \\ -1 & \text{if } z \le 0 \end{cases}$$

$$y_i = \Theta\left(\sum_{j \neq i} w_{ji} y_j + b_i\right)$$

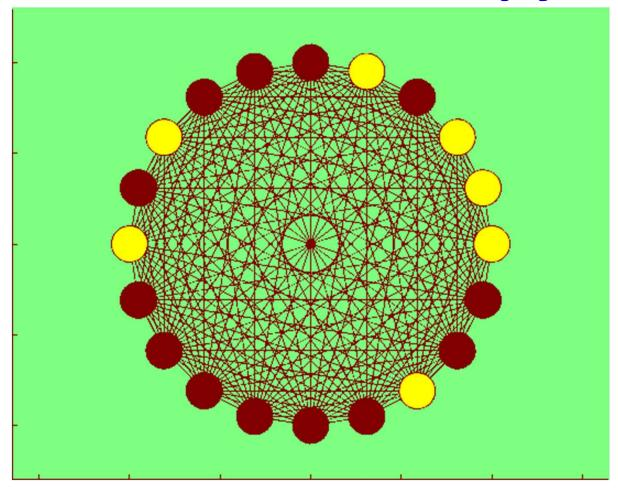


A neuron "flips" if weighted sum of other neuron's outputs is of the opposite sign

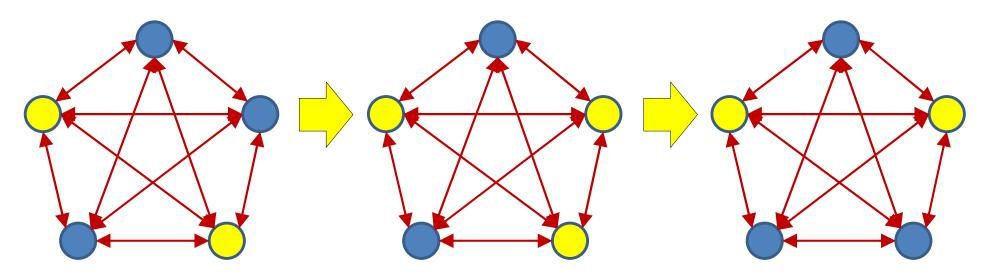
But this may cause other neurons to flip!

 All neurons which do not "align" with the local field "flip"

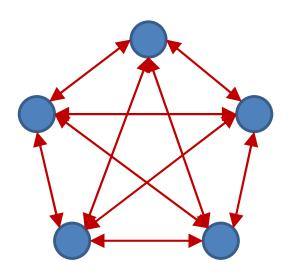
#### 120 evolutions of a loopy net



 All neurons which do not "align" with the local field "flip"



- If the sign of the field at any neuron opposes its own sign, it "flips" to match the field
  - Which will change the field at other nodes
    - Which may then flip
      - Which may cause other neurons including the first one to flip...
- Will this behavior continue for ever??

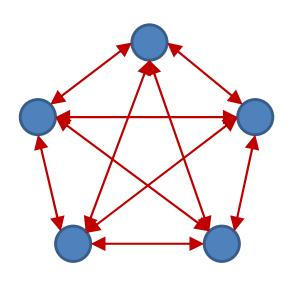


$$y_i = \Theta\left(\sum_{j \neq i} w_{ji} y_j + b_i\right)$$

$$\Theta(z) = \begin{cases} +1 & \text{if } z > 0 \\ -1 & \text{if } z \le 0 \end{cases}$$

- Let  $y_i^-$  be the output of the *i*-th neuron just *before* it responds to the current field
- Let  $y_i^+$  be the output of the *i*-th neuron just *after* it responds to the current field
- If  $y_i^- = sign(\sum_{j \neq i} w_{ji} y_j + b_i)$ , then  $y_i^+ = y_i^-$ 
  - If the sign of the field matches its own sign, it does not flip

$$y_i^+ \left( \sum_{j \neq i} w_{ji} y_j + b_i \right) - y_i^- \left( \sum_{j \neq i} w_{ji} y_j + b_i \right) = 0$$



$$y_i = \Theta\left(\sum_{j \neq i} w_{ji} y_j + b_i\right)$$

$$\Theta(z) = \begin{cases} +1 & \text{if } z > 0 \\ -1 & \text{if } z \le 0 \end{cases}$$

• If  $y_i^- \neq sign(\sum_{j\neq i} w_{ji}y_j + b_i)$ , then  $y_i^+ = -y_i^-$ 

$$y_i^+ \left( \sum_{j \neq i} w_{ji} y_j + b_i \right) - y_i^- \left( \sum_{j \neq i} w_{ji} y_j + b_i \right) = 2y_i^+ \left( \sum_{j \neq i} w_{ji} y_j + b_i \right)$$

- This term is always positive!
- Every flip of a neuron is guaranteed to locally increase

$$y_i \left( \sum_{j \neq i} w_{ji} y_j + b_i \right)$$

#### **Globally**

Consider the following sum across all nodes

$$D(y_1, y_2, \dots, y_N) = \sum_{i} y_i \left( \sum_{j \neq i} w_{ji} y_j + b_i \right)$$
$$= \sum_{i, j \neq i} w_{ij} y_i y_j + \sum_{i} b_i y_i$$

- Assume  $w_{ii} = 0$
- For any unit k that "flips" because of the local field

$$\Delta D(y_k) = D(y_1, ..., y_k^+, ..., y_N) - D(y_1, ..., y_k^-, ..., y_N)$$

This is strictly positive

$$\Delta D(y_k) = 2y_k^+ \left( \sum_{j \neq k} w_{jk} y_j + b_k \right)$$

## Upon flipping a single unit

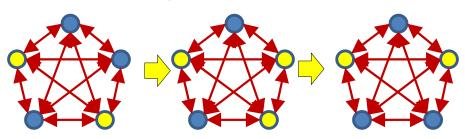
$$\Delta D(y_k) = D(y_1, ..., y_k^+, ..., y_N) - D(y_1, ..., y_k^-, ..., y_N)$$

Expanding

$$\Delta D(y_k) = (y_k^+ - y_k^-) \left( \sum_{j \neq k} w_{jk} y_j + b_k \right)$$

- All other terms that do not include  $y_k$  cancel out
- This is always positive!
- Every flip of a unit results in an increase in D

## **Hopfield Net**



Flipping a unit will result in an increase (non-decrease) of

$$D = \sum_{i,j \neq i} w_{ij} y_i y_j + \sum_i b_i y_i$$

D is bounded

$$D_{max} = \sum_{i,j\neq i} |w_{ij}| + \sum_{i} |b_i|$$

The minimum increment of D in a flip is

$$\Delta D_{min} = \min_{i, \{y_i, i=1..N\}} 2 \left| \sum_{j \neq i} w_{ji} y_j + b_i \right|$$

Any sequence of flips must converge in a finite number of steps

#### The Energy of a Hopfield Net

Define the Energy of the network as

$$E = -\frac{1}{2} \left( \sum_{i,j \neq i} w_{ij} y_i y_j - \sum_i b_i y_i \right)$$

- Just 0.5 times the negative of D
  - The 0.5 is only needed for convention
- The evolution of a Hopfield network constantly decreases its energy

#### Poll 1

Hopfield networks are loopy networks whose output activations "evolve" over time

- True
- False

Hopfield networks will evolve continuously, forever

- True
- False

Hopfield networks can also be viewed as infinitely deep shared parameter MLPs

- True
- False

## Story so far

- A Hopfield network is a loopy binary network with symmetric connections
- Every neuron in the network attempts to "align" itself with the sign of the weighted combination of outputs of other neurons
  - The local "field"
- Given an initial configuration, neurons in the net will begin to "flip" to align themselves in this manner
  - Causing the field at other neurons to change, potentially making them flip
- Each evolution of the network is guaranteed to decrease the "energy" of the network
  - The energy is lower bounded and the decrements are upper bounded, so the network is guaranteed to converge to a stable state in a finite number of steps

#### Poll 1

Hopfield networks are loopy networks whose output activations "evolve" over time

- True
- False

Hopfield networks will evolve continuously, forever

- True
- False

Hopfield networks can also be viewed as infinitely deep shared parameter MLPs


- True
- False

#### The Energy of a Hopfield Net


Define the Energy of the network as

$$E = -\frac{1}{2} \left( \sum_{i,j \neq i} w_{ij} y_i y_j - \sum_i b_i y_i \right)$$

- Just 0.5 times the negative of D
- The evolution of a Hopfield network constantly decreases its energy
- Where did this "energy" concept suddenly sprout from?




- Magnetic diploes in a disordered magnetic material
- Each dipole tries to align itself to the local field
  - In doing so it may flip
- This will change fields at other dipoles
  - Which may flip
- Which changes the field at the current dipole...



Total field at current dipole:

$$f(p_i) = \sum_{j \neq i} J_{ji} x_j + b_i$$
intrinsic
external

- $p_i$  is vector position of i-th dipole
- The field at any dipole is the sum of the field contributions of all other dipoles
- The contribution of a dipole to the field at any point depends on interaction J
  - Derived from the "Ising" model for magnetic materials (Ising and Lenz, 1924)




Total field at current dipole:

$$f(p_i) = \sum_{j \neq i} J_{ji} x_j + b_i$$

Response of current dipole

$$x_i = \begin{cases} x_i & if \ sign(x_i f(p_i)) = 1 \\ -x_i & otherwise \end{cases}$$

 A Dipole flips if it is misaligned with the field in its location




Total field at current dipole:

$$f(p_i) = \sum_{j \neq i} J_{ji} x_j + b_i$$

Response of current dipole

$$x_i = \begin{cases} x_i & if \ sign(x_i f(p_i)) = 1 \\ -x_i & otherwise \end{cases}$$

- Dipoles will keep flipping
  - A flipped dipole changes the field at other dipoles
    - Some of which will flip
  - Which will change the field at the current dipole
    - Which may flip
  - Etc...




When will it stop???

#### Total field at current dipole:

$$f(p_i) = \sum_{j \neq i} J_{ji} x_j + b_i$$

#### Response of current dipole

$$x_i = \begin{cases} x_i & if \ sign(x_i f(p_i)) = 1 \\ -x_i & otherwise \end{cases}$$



Total field at current dipole:

$$f(p_i) = \sum_{j \neq i} J_{ji} x_j + b_i$$

Response of current dipole

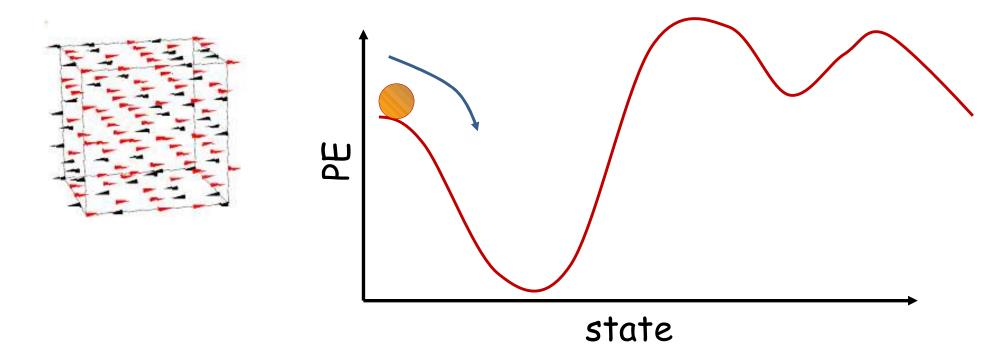
$$x_{i} = \begin{cases} x_{i} & if \ sign(x_{i} f(p_{i})) = 1 \\ -x_{i} & otherwise \end{cases}$$

The "Hamiltonian" (total energy) of the system

$$E = -\frac{1}{2} \sum_{i} x_{i} f(p_{i}) = -\sum_{i} \sum_{j>i} J_{ji} x_{i} x_{j} - \sum_{i} b_{i} x_{i}$$

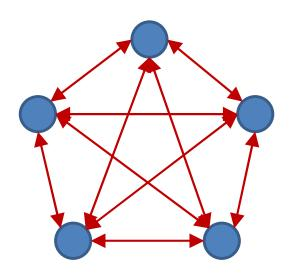
- The system evolves to minimize the energy
  - Dipoles stop flipping if any flips result in increase of energy

#### **Spin Glasses**



- The system stops at one of its stable configurations
  - Where energy is a local minimum
- Any small jitter from this stable configuration returns it to the stable configuration
  - I.e. the system remembers its stable state and returns to it

## **Hopfield Network**



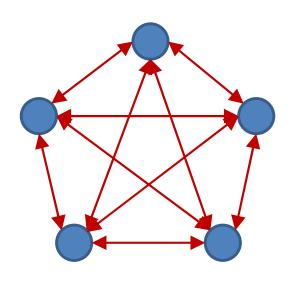
$$y_i = \Theta\left(\sum_{j \neq i} w_{ji} y_j + b_i\right)$$

$$\Theta(z) = \begin{cases} +1 & \text{if } z > 0 \\ -1 & \text{if } z \le 0 \end{cases}$$

$$E = -\frac{1}{2} \left( \sum_{i,j \neq i} w_{ij} y_i y_j + \sum_i b_i y_i \right)$$

- This is analogous to the potential energy of a spin glass
  - The system will evolve until the energy hits a local minimum

## **Hopfield Network**



$$y_{i} = \Theta\left(\sum_{j \neq i} w_{ji} y_{j} + b_{i}\right)$$

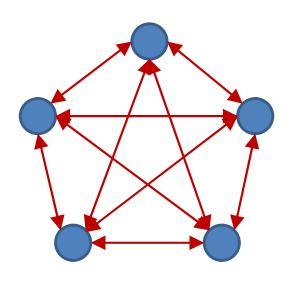
$$\Theta(z) = \begin{cases} +1 & \text{if } z > 0 \\ -1 & \text{if } z \leq 0 \end{cases}$$

The bias is equivalent to having a single extra unit pegged at 1

We will not always explicitly show the bias

Often, in fact, a bias is not used, although in our case we are just being lazy in not showing it explicitly

# **Hopfield Network**



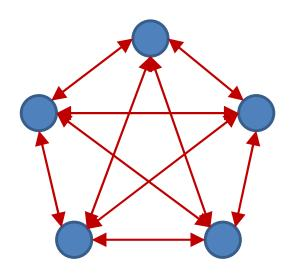
$$y_i = \Theta\left(\sum_{j \neq i} w_{ji} y_j\right)$$

$$\Theta(z) = \begin{cases} +1 & \text{if } z > 0 \\ -1 & \text{if } z \le 0 \end{cases}$$

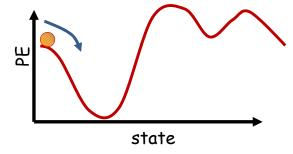
$$E = -\frac{1}{2} \sum_{i,j < i} w_{ij} y_i y_j$$

- This is analogous to the potential energy of a spin glass
  - The system will evolve until the energy hits a local minimum
    - Above equation is a factor of 0.5 off from earlier definition for conformity with thermodynamic system

#### **Evolution**

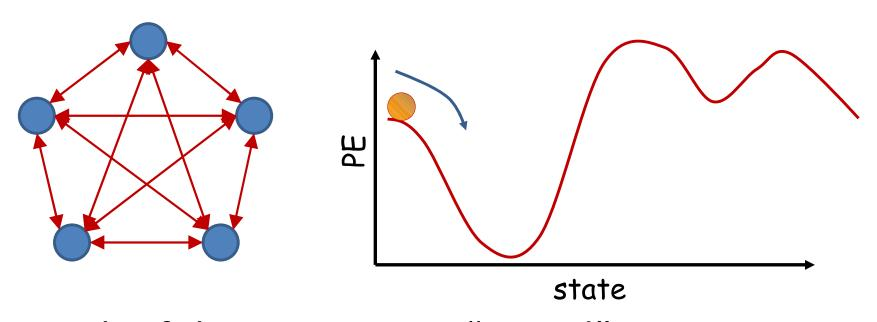


$$E = -\frac{1}{2} \sum_{i,j < i} w_{ij} y_i y_j$$



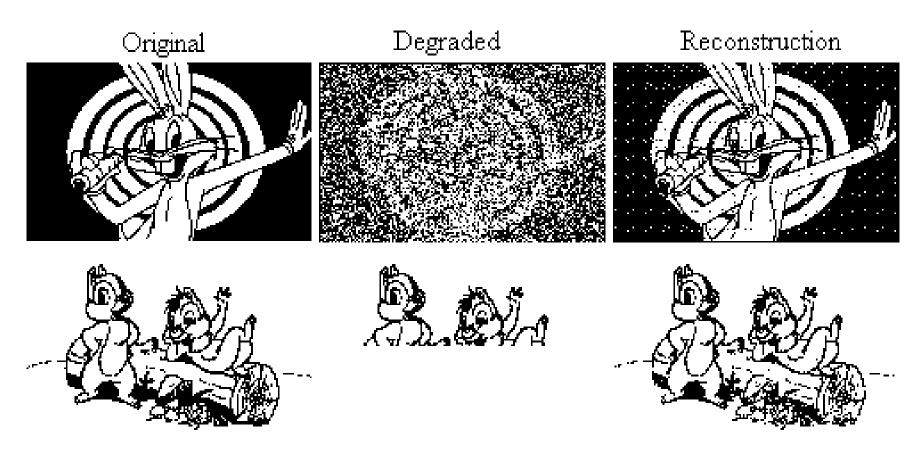
 The network will evolve until it arrives at a local minimum in the energy contour

# Content-addressable memory



- Each of the minima is a "stored" pattern
  - If the network is initialized close to a stored pattern, it will inevitably evolve to the pattern
- This is a content addressable memory
  - Recall memory content from partial or corrupt values
- Also called associative memory


# **Examples: Content addressable**memory



Hopfield network reconstructing degraded images from noisy (top) or partial (bottom) cues.

http://staff.itee.uq.edu.au/janetw/cmc/chapters/Hopfield/40

# Hopfield net examples



# **Computational algorithm**

1. Initialize network with initial pattern

$$y_i(0) = x_i, \qquad 0 \le i \le N - 1$$

2. Iterate until convergence

$$y_i(t+1) = \Theta\left(\sum_{j \neq i} w_{ji} y_j\right), \qquad 0 \le i \le N-1$$

- Very simple
- Updates can be done sequentially, or all at once
- Convergence

$$E = -\sum_{i} \sum_{j>i} w_{ji} y_j y_i$$

does not change significantly any more

# **Computational algorithm**

1. Initialize network with initial pattern

$$\mathbf{y} = \mathbf{x}, \qquad 0 \le i \le N - 1$$

2. Iterate until convergence

$$y = \Theta(Wy)$$

Writing  $\mathbf{y} = [y_1, y_2, y_3, \cdots, y_N]^{\mathsf{T}}$  and arranging the weights as a matrix  $\mathbf{W}$ 

- Very simple
- Updates can be done sequentially, or all at once
- Convergence

$$E = -0.5\mathbf{y}^{\mathsf{T}}\mathbf{W}\mathbf{y}$$

does not change significantly any more

# Story so far

- A Hopfield network is a loopy binary network with symmetric connections
  - Neurons try to align themselves to the local field caused by other neurons
- Given an initial configuration, the patterns of neurons in the net will evolve until the "energy" of the network achieves a local minimum
  - The evolution will be monotonic in total energy
  - The dynamics of a Hopfield network mimic those of a spin glass
  - The network is symmetric: if a pattern Y is a local minimum, so is Y
- The network acts as a content-addressable memory
  - If you initialize the network with a somewhat damaged version of a local-minimum pattern, it will evolve into that pattern
  - Effectively "recalling" the correct pattern, from a damaged/incomplete version

#### Poll 2

#### Mark all that are correct about Hopfield nets

- The network activations evolve until the energy of the net arrives at a local minimum
- Hopfield networks are a form of content addressable memory
- It is possible to analytically determine the stored memories by inspecting the weights matrix

#### Poll 2

#### Mark all that are correct about Hopfield nets

- The network activations evolve until the energy of the net arrives at a local minimum
- Hopfield networks are a form of content addressable memory
- It is possible to analytically determine the stored memories by inspecting the weights matrix

#### **Issues**

 How do we make the network store a specific pattern or set of patterns?

How many patterns can we store?

How to "retrieve" patterns better..

#### Issues

 How do we make the network store a specific pattern or set of patterns?

How many patterns can we store?

How to "retrieve" patterns better..

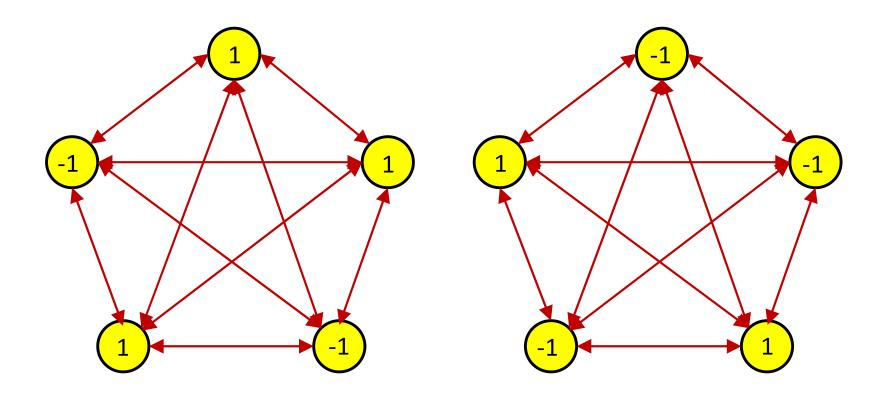
# How do we remember a *specific* pattern?

 How do we teach a network to "remember" this image



- For an image with N pixels we need a network with N neurons
- Every neuron connects to every other neuron
- Weights are symmetric (not mandatory)
- $\frac{N(N-1)}{2}$  weights in all

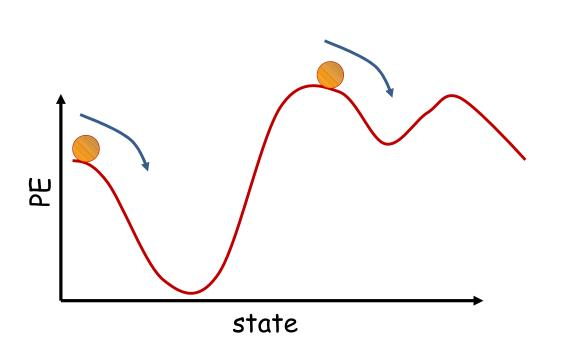
### Storing patterns: Training a network

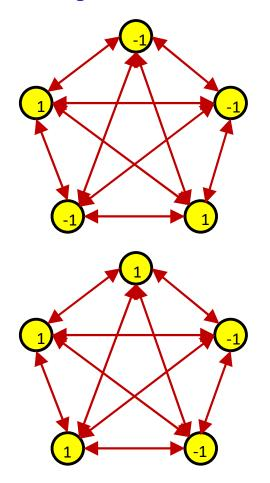


- A network that stores pattern P also naturally stores P
  - Symmetry E(P) = E(-P) since E is a function of  $y_i y_j$

$$E = -\sum_{i} \sum_{j < i} w_{ji} y_j y_i$$

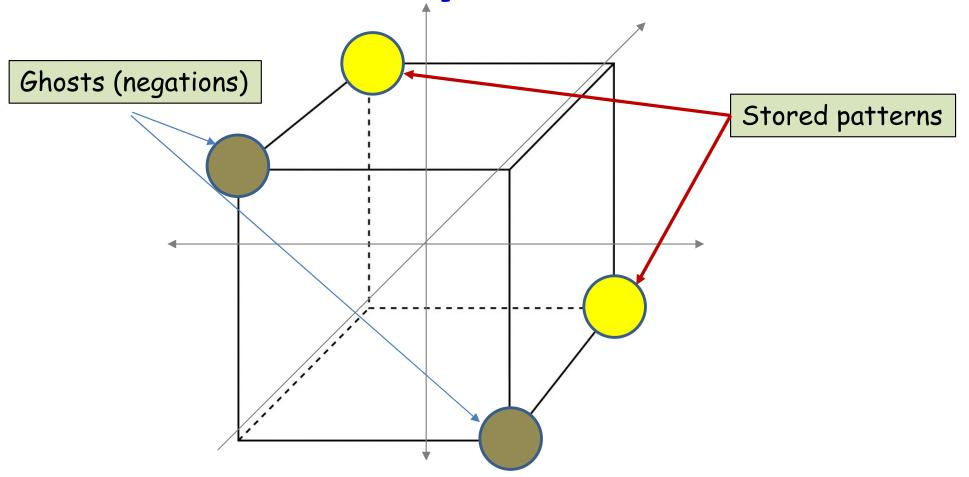
### A network can store multiple patterns





- Every stable point is a stored pattern
- So, we could design the net to store multiple patterns
  - Remember that every stored pattern P is actually two stored patterns, P and
     P
- How many patterns can we store intentionally?

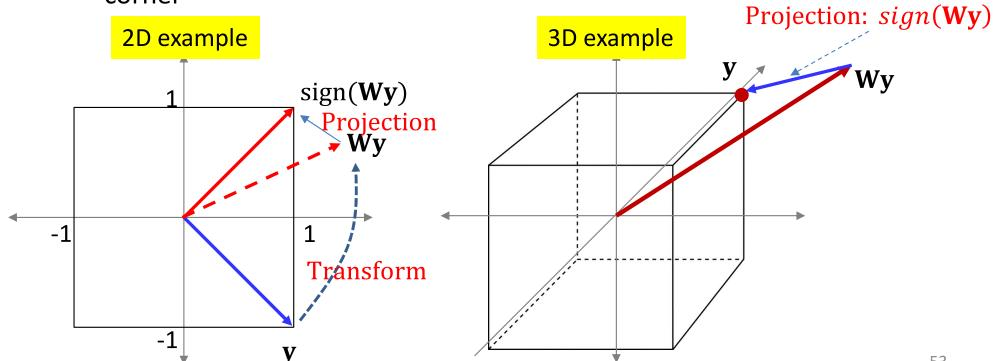
## Patterns you can store



- All patterns are on the corners of a hypercube
  - If a pattern is stored, it's "ghost" is stored as well
  - Intuitively, patterns must ideally be maximally far apart

#### **Evolution of the network**

- Note: for real vectors sign(y) is a projection
  - Projects y onto the nearest corner of the hypercube
  - It "quantizes" the space into orthants
- Response to field:  $y \leftarrow sign(Wy)$ 
  - Each step rotates the vector y and then projects it onto the nearest corner



# **Storing patterns**

- A pattern  $\mathbf{y}_P$  is stored if:
  - $-sign(\mathbf{W}\mathbf{y}_p) = \mathbf{y}_p$  for all target patterns
    - $\mathbf{W}\mathbf{y}_p$  is in the same orthant as  $\mathbf{y}_p$
- Training: Design W such that this holds
- Simple solution:  $\mathbf{y}_p$  is an Eigenvector of  $\mathbf{W}$ 
  - And the corresponding Eigenvalue is positive

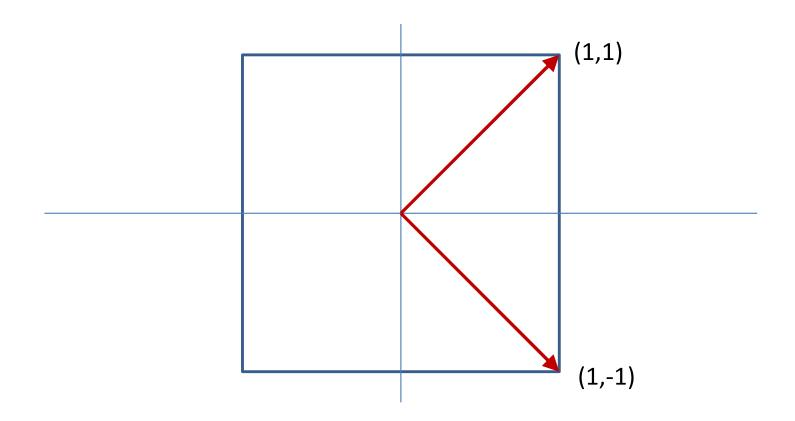
$$\mathbf{W}\mathbf{y}_p = \lambda \mathbf{y}_p$$

- More generally orthant( $\mathbf{W}\mathbf{y}_p$ ) = orthant( $\mathbf{y}_p$ )
- How many such  $\mathbf{y}_p$  can we have?

## Random fact that should interest you

- Number of ways of selecting two N-bit binary patterns  $y_1$  and  $y_2$  such that they differ from one another in exactly N/2 bits is  $\mathcal{O}\left(2^{\frac{3N}{2}}\right)$
- The size of the largest set of N-bit binary patterns  $\{y_1, y_2, ...\}$  that all differ from one another in exactly N/2 bits is at most N
  - − Trivial proof.. ☺

# Only N patterns?



- Symmetric weight matrices have orthogonal Eigen vectors
- You can have max N orthogonal vectors in an N-dimensional space

### random fact that should interest you

The Eigenvectors of any symmetric matrix W are orthogonal

The Eigenvalues may be positive or negative

# **Storing patterns**

 Any (binary) eigen vector with a real eigen value is stored

$$\mathbf{y}_p \leftarrow sign(\mathbf{W}\mathbf{y}_p) = sign(\lambda \mathbf{y}_p) = \pm \mathbf{y}_p$$

- A square matrix W can have up to N eigen vectors
  - So, we can "intentionally" store up to N patterns
- Problem?

# Storing N orthogonal patterns

- The N Eigenvectors  $y_1, y_2, ..., y_N$  span the space
- Any pattern y can be written as

$$\mathbf{y} = a_1 \mathbf{y}_1 + a_2 \mathbf{y}_2 + \dots + a_N \mathbf{y}_N$$

$$\mathbf{W} \mathbf{y} = a_1 \mathbf{W} \mathbf{y}_1 + a_2 \mathbf{W} \mathbf{y}_2 + \dots + a_N \mathbf{W} \mathbf{y}_N$$

$$= a_1 \lambda_1 \mathbf{y}_1 + a_2 \lambda_2 \mathbf{y}_2 + \dots + a_N \lambda_N \mathbf{y}_N$$

Many of these will have the form

$$sign(Wy) = y$$

- Spurious memories
- The fewer memories we store, and the more distant they are, the more likely we are to eliminate spurious memories

#### The bottom line

- With a network of N units (i.e. N-bit patterns)
- The maximum number of stationary patterns is actually exponential in N
  - McElice and Posner, 84'
  - E.g. when we had the Hebbian net with N orthogonal base patterns, all patterns are stationary
- For a *specific* set of K patterns, we can *always* build a network for which all K patterns are stable provided  $K \leq N$ 
  - Mostafa and St. Jacques 85'
    - For large N, the upper bound on K is actually N/4logN
      - McElice et. Al. 87'
  - But this may come with many "parasitic" memories

#### The bottom line

- With a network of N units (i.e. N-bit patterns)
- The maximum number of stable patterns is actually exponential in N
  - McElice and Posner, 84'
  - E.g. when we had the F
     patterns, all patterns are stable

How do we find this network?

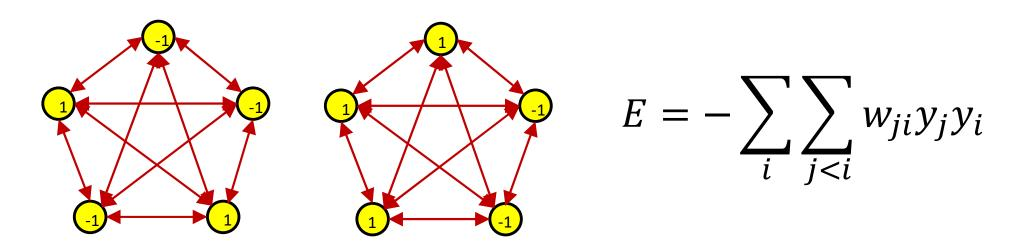
ise

- For a *specific* set of K patterns, we can *always* build a network for which all K patterns are stable provided  $K \leq N$ 
  - Mostafa and St. Jacques 85'

Can we do something about this?

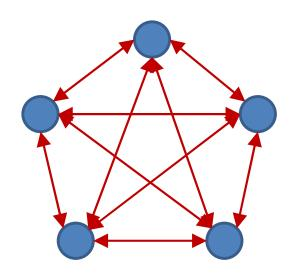
- For large N, the upper bound on K is actually 14
  - McElice et. Al. 87'
- But this may come with many "parasitic" memories

# Storing a pattern



• Design  $\{w_{ij}\}$  such that the energy is a local minimum at the desired  $P=\{y_i\}$ 

# Consider the energy function



$$E = -\frac{1}{2}\mathbf{y}^T\mathbf{W}\mathbf{y} - \mathbf{b}^T\mathbf{y}$$

- This must be maximally low for target patterns
- Must be maximally high for all other patterns
  - So that they are unstable and evolve into one of the target patterns

# **Estimating the Network**

$$E(\mathbf{y}) = -\frac{1}{2}\mathbf{y}^T\mathbf{W}\mathbf{y} - \mathbf{b}^T\mathbf{y}$$

- Estimate W (and b) such that
  - E is minimized for  $y_1, y_2, ..., y_P$
  - -E is maximized for all other y
- Caveat: Unrealistic to expect to store more than N patterns, but can we make those N patterns memorable

# **Optimizing W (and b)**

$$E(\mathbf{y}) = -\frac{1}{2}\mathbf{y}^T\mathbf{W}\mathbf{y}$$
  $\widehat{\mathbf{W}} = \underset{\mathbf{w}}{\operatorname{argmin}} \sum_{\mathbf{v} \in \mathbf{Y}_P} E(\mathbf{y})$ 

The bias can be captured by another fixed-value component

- Minimize total energy of target patterns
  - Problem with this?

$$E(\mathbf{y}) = -\frac{1}{2}\mathbf{y}^T \mathbf{W} \mathbf{y}$$

$$\widehat{\mathbf{W}} = \underset{\mathbf{W}}{\operatorname{argmin}} \sum_{\mathbf{y} \in \mathbf{Y}_P} E(\mathbf{y}) - \sum_{\mathbf{y} \notin \mathbf{Y}_P} E(\mathbf{y})$$

- Minimize total energy of target patterns
- Maximize the total energy of all non-target patterns

$$E(\mathbf{y}) = -\frac{1}{2}\mathbf{y}^T\mathbf{W}\mathbf{y} \qquad \widehat{\mathbf{W}} = \underset{\mathbf{w}}{\operatorname{argmin}} \sum_{\mathbf{y} \in \mathbf{Y}_P} E(\mathbf{y}) - \sum_{\mathbf{y} \notin \mathbf{Y}_P} E(\mathbf{y})$$

Simple gradient descent:

$$\mathbf{W} = \mathbf{W} + \eta \left( \sum_{\mathbf{y} \in \mathbf{Y}_P} \mathbf{y} \mathbf{y}^T - \sum_{\mathbf{y} \notin \mathbf{Y}_P} \mathbf{y} \mathbf{y}^T \right)$$

$$\mathbf{W} = \mathbf{W} + \eta \left( \sum_{\mathbf{y} \in \mathbf{Y}_P} \mathbf{y} \mathbf{y}^T - \sum_{\mathbf{y} \notin \mathbf{Y}_P} \mathbf{y} \mathbf{y}^T \right)$$

- Can "emphasize" the importance of a pattern by repeating
  - More repetitions → greater emphasis

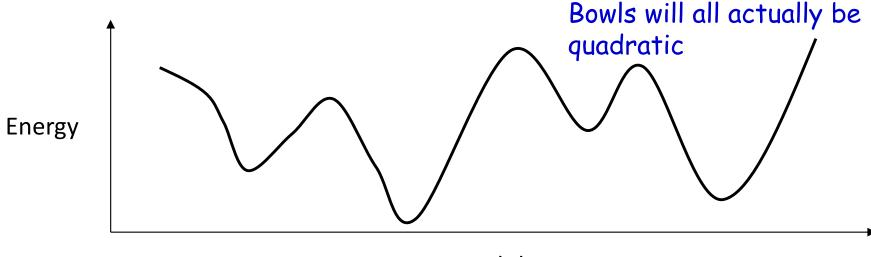
$$\mathbf{W} = \mathbf{W} + \eta \left( \sum_{\mathbf{y} \in \mathbf{Y}_P} \mathbf{y} \mathbf{y}^T - \sum_{\mathbf{y} \notin \mathbf{Y}_P} \mathbf{y} \mathbf{y}^T \right)$$

- Can "emphasize" the importance of a pattern by repeating
  - More repetitions -> greater emphasis
- How many of these?
  - Do we need to include all of them?
  - Are all equally important?

# The training again...

$$\mathbf{W} = \mathbf{W} + \eta \left( \sum_{\mathbf{y} \in \mathbf{Y}_P} \mathbf{y} \mathbf{y}^T - \sum_{\mathbf{y} \notin \mathbf{Y}_P} \mathbf{y} \mathbf{y}^T \right)$$

 Note the energy contour of a Hopfield network for any weight W

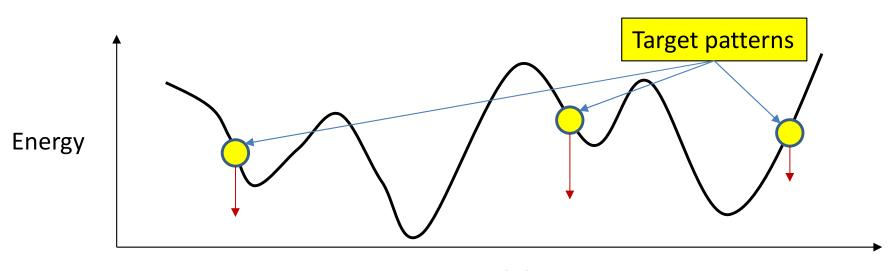


70

# The training again

$$\mathbf{W} = \mathbf{W} + \eta \left( \sum_{\mathbf{y} \in \mathbf{Y}_P} \mathbf{y} \mathbf{y}^T - \sum_{\mathbf{y} \notin \mathbf{Y}_P} \mathbf{y} \mathbf{y}^T \right)$$

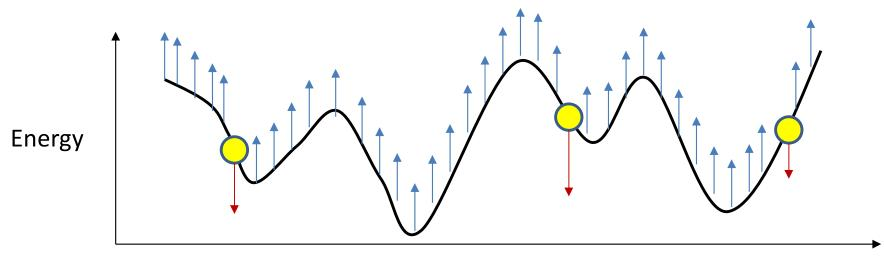
- The first term tries to minimize the energy at target patterns
  - Make them local minima
  - Emphasize more "important" memories by repeating them more frequently



# The negative class

$$\mathbf{W} = \mathbf{W} + \eta \left( \sum_{\mathbf{y} \in \mathbf{Y}_P} \mathbf{y} \mathbf{y}^T - \sum_{\mathbf{y} \notin \mathbf{Y}_P} \mathbf{y} \mathbf{y}^T \right)$$

- The second term tries to "raise" all non-target patterns
  - Do we need to raise everything?

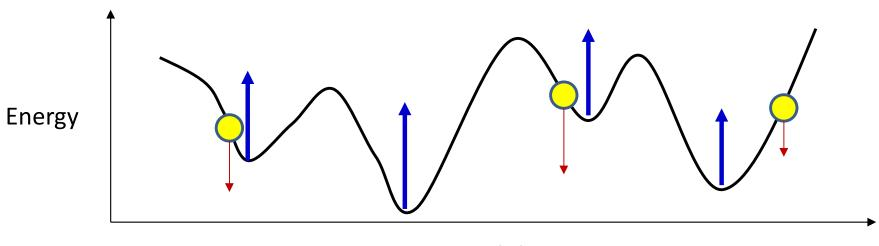


72

### Option 1: Focus on the valleys

$$\mathbf{W} = \mathbf{W} + \eta \left( \sum_{\mathbf{y} \in \mathbf{Y}_P} \mathbf{y} \mathbf{y}^T - \sum_{\mathbf{y} \notin \mathbf{Y}_P \& \mathbf{y} = valley} \mathbf{y} \mathbf{y}^T \right)$$

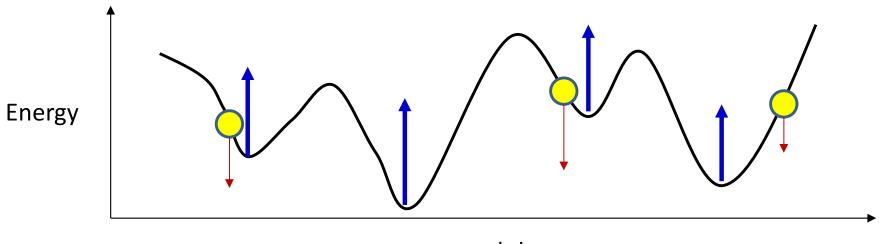
- Focus on raising the valleys
  - If you raise every valley, eventually they'll all move up above the target patterns, and many will even vanish



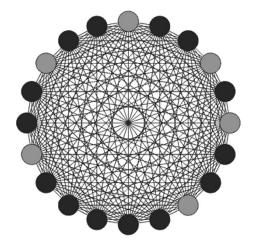
### Identifying the valleys...

$$\mathbf{W} = \mathbf{W} + \eta \left( \sum_{\mathbf{y} \in \mathbf{Y}_P} \mathbf{y} \mathbf{y}^T - \sum_{\mathbf{y} \notin \mathbf{Y}_P \& \mathbf{y} = valley} \mathbf{y} \mathbf{y}^T \right)$$

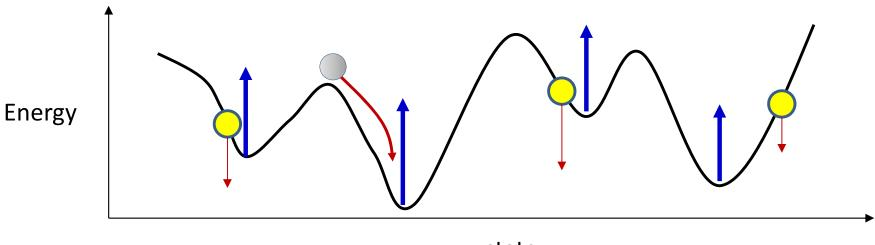
 Problem: How do you identify the valleys for the current W?



#### Identifying the valleys...



- Initialize the network randomly and let it evolve
  - It will settle in a valley



### Training the Hopfield network

$$\mathbf{W} = \mathbf{W} + \eta \left( \sum_{\mathbf{y} \in \mathbf{Y}_P} \mathbf{y} \mathbf{y}^T - \sum_{\mathbf{y} \notin \mathbf{Y}_P \& \mathbf{y} = valley} \mathbf{y} \mathbf{y}^T \right)$$

- Initialize W
- Compute the total outer product of all target patterns
  - More important patterns presented more frequently
- Randomly initialize the network several times and let it evolve
  - And settle at a valley
- Compute the total outer product of valley patterns
- Update weights

# Training the Hopfield network: SGD version

$$\mathbf{W} = \mathbf{W} + \eta \left( \sum_{\mathbf{y} \in \mathbf{Y}_P} \mathbf{y} \mathbf{y}^T - \sum_{\mathbf{y} \notin \mathbf{Y}_P \& \mathbf{y} = valley} \mathbf{y} \mathbf{y}^T \right)$$

- Initialize W
- Do until convergence, satisfaction, or death from boredom:
  - Sample a target pattern  $\mathbf{y}_p$ 
    - Sampling frequency of pattern must reflect importance of pattern
  - Randomly initialize the network and let it evolve
    - And settle at a valley  $\mathbf{y}_v$
  - Update weights

• 
$$\mathbf{W} = \mathbf{W} + \eta (\mathbf{y}_p \mathbf{y}_p^T - \mathbf{y}_v \mathbf{y}_v^T)$$

### Training the Hopfield network

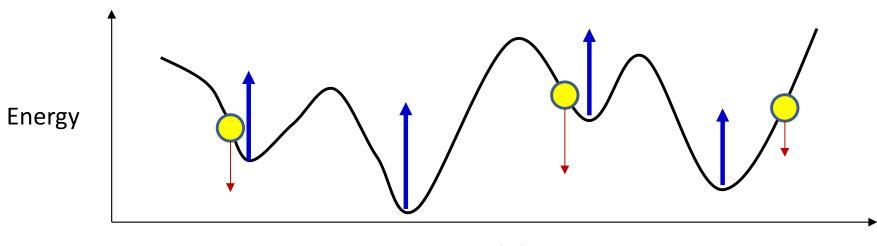
$$\mathbf{W} = \mathbf{W} + \eta \left( \sum_{\mathbf{y} \in \mathbf{Y}_P} \mathbf{y} \mathbf{y}^T - \sum_{\mathbf{y} \notin \mathbf{Y}_P \& \mathbf{y} = valley} \mathbf{y} \mathbf{y}^T \right)$$

- Initialize W
- Do until convergence, satisfaction, or death from boredom:
  - Sample a target pattern  $\mathbf{y}_p$ 
    - Sampling frequency of pattern must reflect importance of pattern
  - Randomly initialize the network and let it evolve
    - And settle at a valley  $\mathbf{y}_v$
  - Update weights

• 
$$\mathbf{W} = \mathbf{W} + \eta (\mathbf{y}_p \mathbf{y}_p^T - \mathbf{y}_v \mathbf{y}_v^T)$$

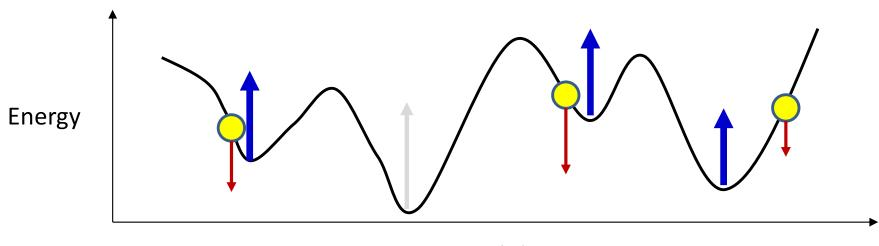
# Which valleys?

- Should we randomly sample valleys?
  - Are all valleys equally important?

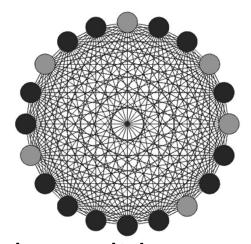


### Which valleys?

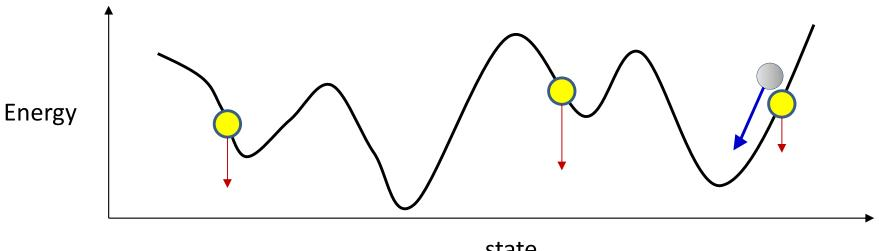
- Should we randomly sample valleys?
  - Are all valleys equally important?
- Major requirement: memories must be stable
  - They must be broad valleys
- Spurious valleys in the neighborhood of memories are more important to eliminate



### Identifying the valleys...



- Initialize the network at valid memories and let it evolve
  - It will settle in a valley. If this is not the target pattern, raise it



### Training the Hopfield network

$$\mathbf{W} = \mathbf{W} + \eta \left( \sum_{\mathbf{y} \in \mathbf{Y}_P} \mathbf{y} \mathbf{y}^T - \sum_{\mathbf{y} \notin \mathbf{Y}_P \& \mathbf{y} = valley} \mathbf{y} \mathbf{y}^T \right)$$

- Initialize W
- Compute the total outer product of all target patterns
  - More important patterns presented more frequently
- Initialize the network with each target pattern and let it evolve
  - And settle at a valley
- Compute the total outer product of valley patterns
- Update weights

# Training the Hopfield network: SGD version

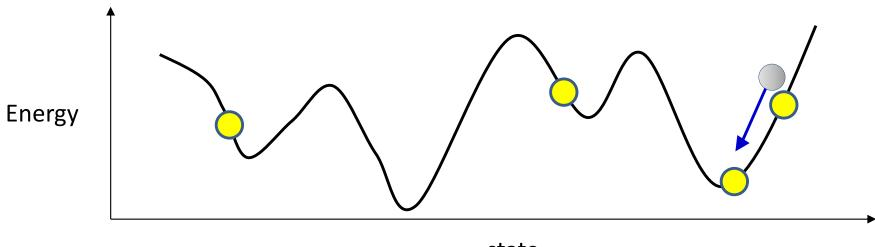
$$\mathbf{W} = \mathbf{W} + \eta \sum_{\mathbf{y} \in \mathbf{Y}_P} (\mathbf{y} \mathbf{y}^T - \mathbf{y}_{\mathbf{v}} \mathbf{y}_{v}^T)$$

- Initialize W
- Do until convergence, satisfaction, or death from boredom:
  - Sample a target pattern  $\mathbf{y}_p$ 
    - Sampling frequency of pattern must reflect importance of pattern
  - Initialize the network at  $\mathbf{y}_{p}$  and let it evolve
    - And settle at a valley  $\mathbf{y}_v$
  - Update weights

• 
$$\mathbf{W} = \mathbf{W} + \eta (\mathbf{y}_p \mathbf{y}_p^T - \mathbf{y}_v \mathbf{y}_v^T)$$

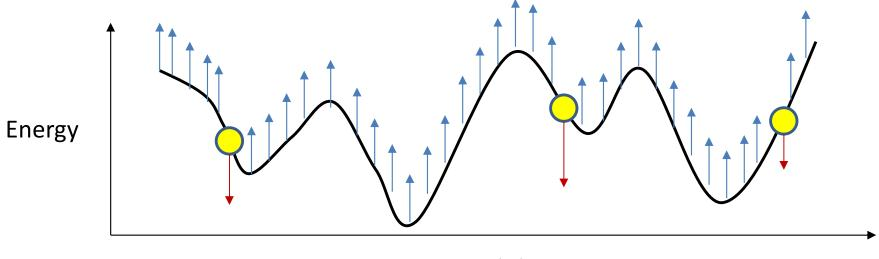
#### A possible problem

- What if there's another target pattern downvalley
  - Raising it will destroy a better-represented or stored pattern!



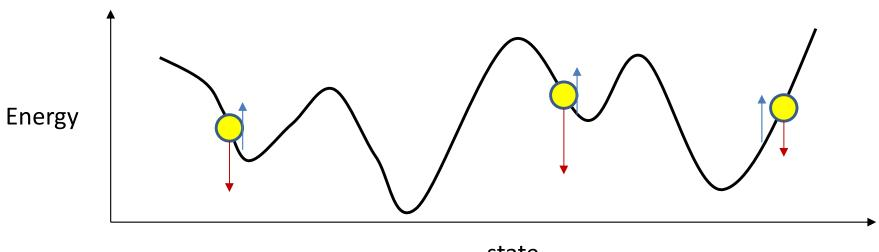
#### A related issue

 Really no need to raise the entire surface, or even every valley



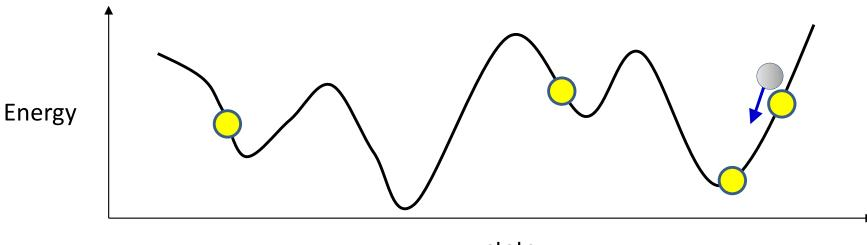
#### A related issue

- Really no need to raise the entire surface, or even every valley
- Raise the neighborhood of each target memory
  - Sufficient to make the memory a valley
  - The broader the neighborhood considered, the broader the valley



### Raising the neighborhood

- Starting from a target pattern, let the network evolve only a few steps
  - Try to raise the resultant location
- Will raise the neighborhood of targets
- Will avoid problem of down-valley targets



# Training the Hopfield network: SGD version

$$\mathbf{W} = \mathbf{W} + \eta \sum_{\mathbf{y} \in \mathbf{Y}_P} (\mathbf{y} \mathbf{y}^T - \mathbf{y}_d \mathbf{y}_d^T)$$

- Initialize W
- Do until convergence, satisfaction, or death from boredom:
  - Sample a target pattern  $\mathbf{y}_p$ 
    - Sampling frequency of pattern must reflect importance of pattern
  - Initialize the network at  $\mathbf{y}_p$  and let it evolve  $\boldsymbol{a}$  few steps (2-4)
    - And arrive at a down-valley position  $\mathbf{y}_d$
  - Update weights

• 
$$\mathbf{W} = \mathbf{W} + \eta (\mathbf{y}_p \mathbf{y}_p^T - \mathbf{y}_d \mathbf{y}_d^T)$$

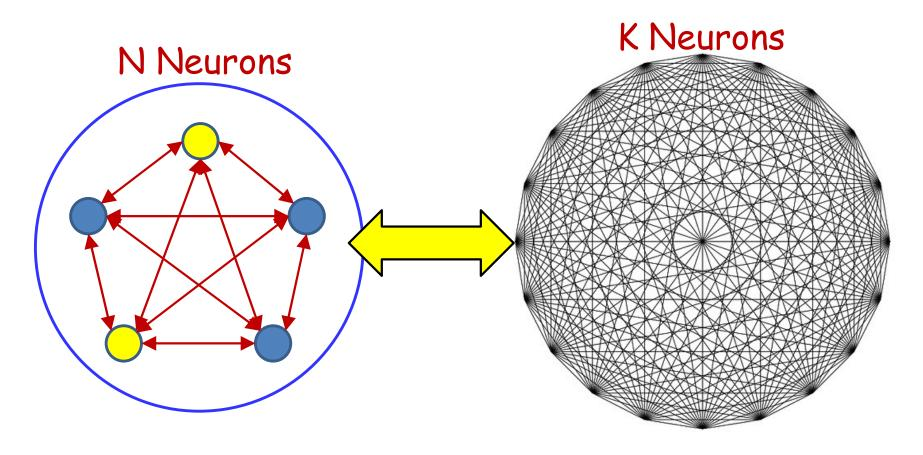
### Story so far

- Hopfield nets with N neurons can store up to N random patterns
  - But comes with many parasitic memories
- Networks that store O(N) memories can be trained through optimization
  - By minimizing the energy of the target patterns,
     while increasing the energy of the neighboring
     patterns

#### Storing more than N patterns

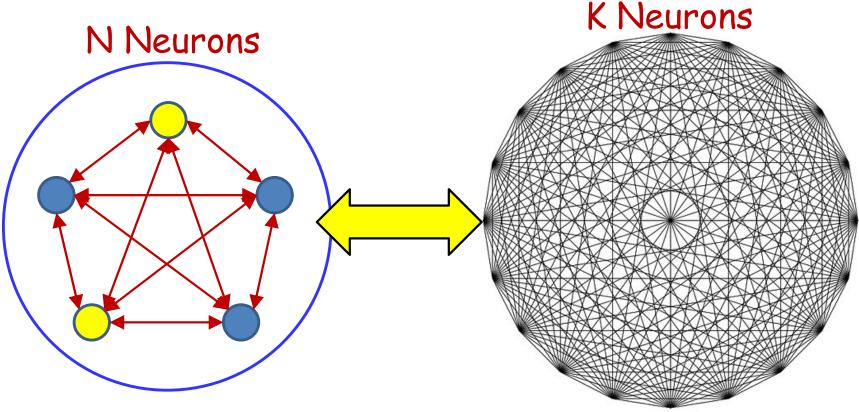
- The memory capacity of an N-bit network is at most N
  - Stable patterns (not necessarily even stationary)
    - Abu Mustafa and St. Jacques, 1985
    - Although "information capacity" is  $\mathcal{O}(N^3)$
- How do we increase the capacity of the network
  - How to store more than N patterns

#### **Expanding the network**



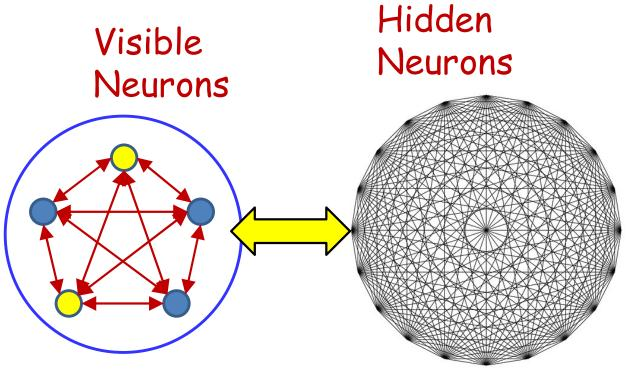
 Add a large number of neurons whose actual values you don't care about!

#### **Expanded Network**



- New capacity:  $\sim (N + K)$  patterns
  - Although we only care about the pattern of the first N neurons
  - We're interested in N-bit patterns

#### **Terminology**




#### Terminology:

- The neurons that store the actual patterns of interest: Visible neurons
- The neurons that only serve to increase the capacity but whose actual values are not important: Hidden neurons
- These can be set to anything in order to store a visible pattern

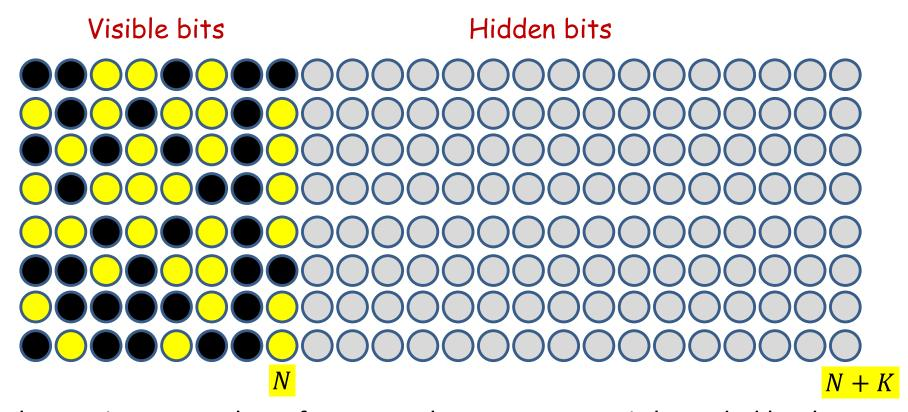
#### Increasing the capacity: bits view

Visible bits



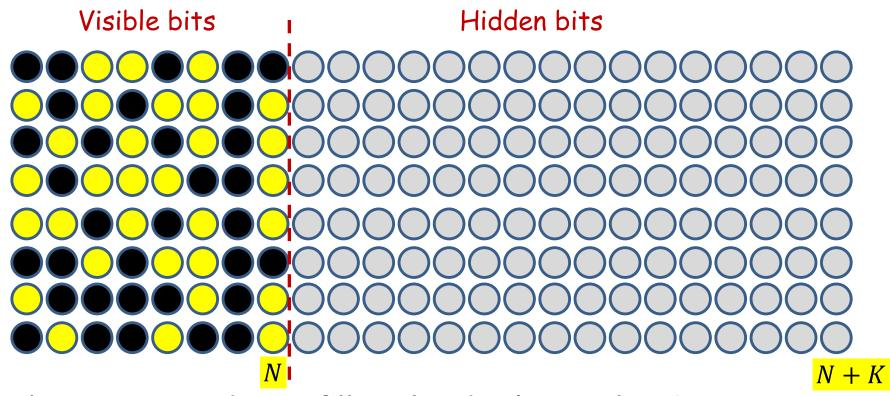
• The maximum number of patterns the net can store is bounded by the width *N* of the patterns..

#### Increasing the capacity: bits view



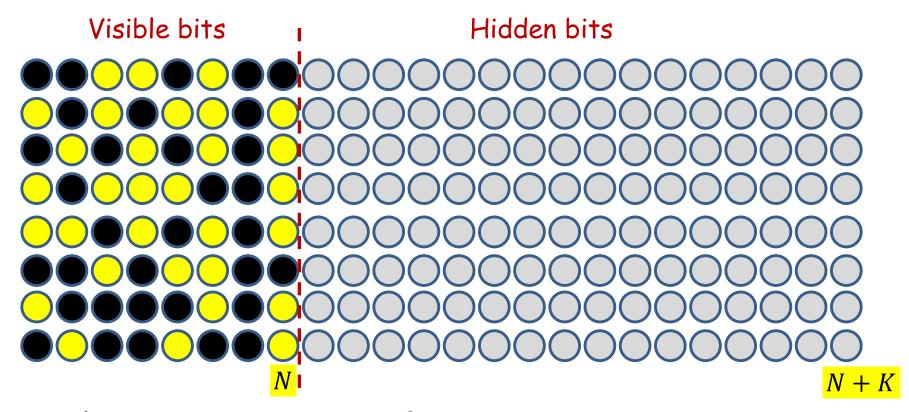
- The maximum number of patterns the net can store is bounded by the width N of the patterns..
- So, let's pad the patterns with K "don't care" bits
  - The new width of the patterns is N+K
  - Now we can store N+K patterns!

#### **Issues: Storage**



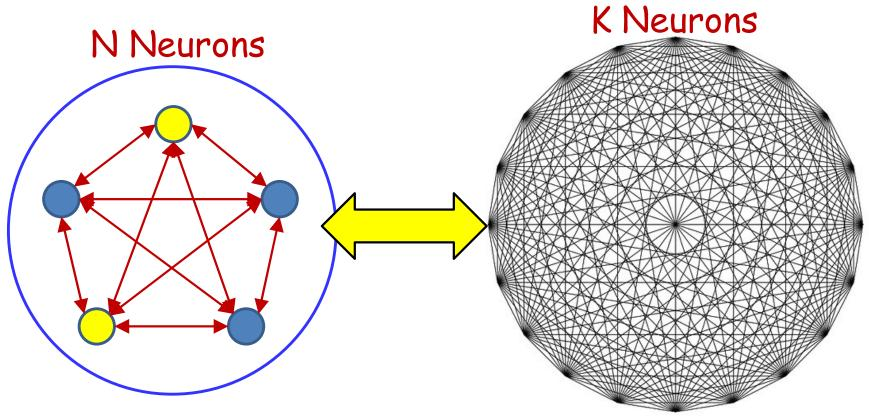
- What patterns do we fill in the don't care bits?
  - Simple option: Randomly
    - Flip a coin for each bit
  - Optimize
- How do we store the patterns?
  - Standard optimization method should work

#### **Issues: Recall**



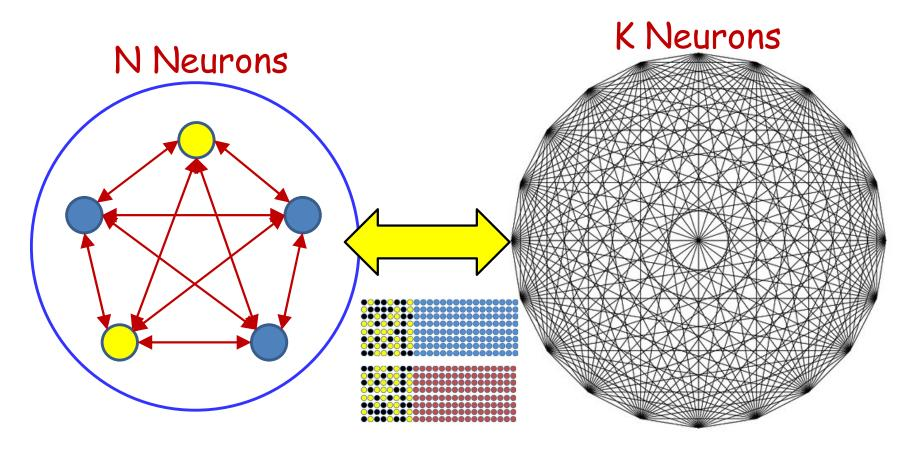
- How do we retrieve a memory?
- Can do so using usual "evolution" mechanism
- But this is not taking advantage of a key feature of the extended patterns:
  - Making errors in the don't care bits doesn't matter

#### Robustness of recall



- The value taken by the K hidden neurons during recall doesn't really matter
  - Even if it doesn't match what we actually tried to store
- Can we take advantage of this somehow?

#### **Robustness of recall**



- Also, we can have multiple extended patterns with the same pattern over visible bits
  - Can we exploit this somehow?

#### Taking advantage of don't care bits

- Simple random setting of don't care bits, and using the usual training and recall strategies for Hopfield nets should work
- However, it doesn't sufficiently exploit the redundancy of the don't care bits
  - Possible to set the don't care bits such that the overall pattern (and hence the "visible" bits portion of the pattern) is more memorable
  - Also, may have multiple don't-care patterns for a target pattern
    - Multiple valleys, in which the visible bits remain the same, but don't care bits vary
- To exploit it properly, it helps to view the Hopfield net differently: as a probabilistic machine

# A probabilistic interpretation of Hopfield Nets

- For binary y the energy of a pattern is the analog of the negative log likelihood of a Boltzmann distribution
  - Minimizing energy maximizes log likelihood

$$E(\mathbf{y}) = -\frac{1}{2}\mathbf{y}^T\mathbf{W}\mathbf{y} \qquad P(\mathbf{y}) = Cexp(-E(\mathbf{y}))$$

#### **The Boltzmann Distribution**

$$E(\mathbf{y}) = -\frac{1}{2}\mathbf{y}^{T}\mathbf{W}\mathbf{y} - \mathbf{b}^{T}\mathbf{y} \qquad P(\mathbf{y}) = Cexp\left(\frac{-E(\mathbf{y})}{kT}\right)$$
$$C = \frac{1}{\sum_{\mathbf{y}} exp\left(\frac{-E(\mathbf{y})}{kT}\right)}$$

- k is the Boltzmann constant
- T is the temperature of the system
- The energy terms are the negative loglikelihood of a Boltzmann distribution at T=1 to within an additive constant
  - Derivation of this probability is in fact quite trivial..

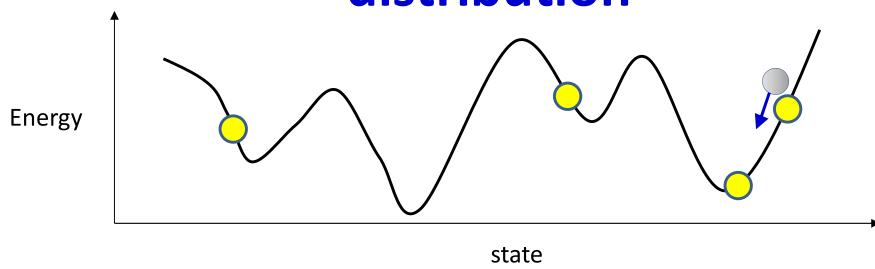
### **Continuing the Boltzmann analogy**

$$E(\mathbf{y}) = -\frac{1}{2}\mathbf{y}^{T}\mathbf{W}\mathbf{y} - \mathbf{b}^{T}\mathbf{y} \qquad P(\mathbf{y}) = Cexp\left(\frac{-E(\mathbf{y})}{kT}\right)$$

$$C = \frac{1}{\sum_{\mathbf{y}} exp\left(\frac{-E(\mathbf{y})}{kT}\right)}$$

- The system probabilistically selects states with lower energy
  - With infinitesimally slow cooling, at T=0, it arrives at the global minimal state

# Spin glasses and the Boltzmann distribution



- Selecting a next state is analogous to drawing a sample from the Boltzmann distribution at T=1, in a universe where k=1
  - Energy landscape of a spin-glass model: Exploration and characterization, Zhou and Wang, Phys. Review E 79, 2009

# **Hopfield nets: Optimizing W**

$$E(\mathbf{y}) = -\frac{1}{2}\mathbf{y}^T\mathbf{W}\mathbf{y} \qquad \widehat{\mathbf{W}} = \underset{\mathbf{w}}{\operatorname{argmin}} \sum_{\mathbf{y} \in \mathbf{Y}_P} E(\mathbf{y}) - \sum_{\mathbf{y} \notin \mathbf{Y}_P} E(\mathbf{y})$$

Simple gradient descent:

$$\mathbf{W} = \mathbf{W} + \eta \left( \sum_{\mathbf{y} \in \mathbf{Y}_P} \alpha_{\mathbf{y}} \mathbf{y} \mathbf{y}^T - \sum_{\mathbf{y} \notin \mathbf{Y}_P} \beta(E(\mathbf{y})) \mathbf{y} \mathbf{y}^T \right)$$

More importance to more frequently presented memories

More importance to more attractive spurious memories

# **Hopfield nets: Optimizing W**

$$E(\mathbf{y}) = -\frac{1}{2}\mathbf{y}^T\mathbf{W}\mathbf{y}$$
  $\widehat{\mathbf{W}} = \underset{\mathbf{w}}{\operatorname{argmin}} \sum_{\mathbf{y} \in \mathbf{Y}_P} E(\mathbf{y}) - \sum_{\mathbf{y} \notin \mathbf{Y}_P} E(\mathbf{y})$ 

Simple gradient descent:

$$\mathbf{W} = \mathbf{W} + \eta \left( \sum_{\mathbf{y} \in \mathbf{Y}_P} \alpha_{\mathbf{y}} \mathbf{y} \mathbf{y}^T - \sum_{\mathbf{y} \notin \mathbf{Y}_P} \beta(E(\mathbf{y})) \mathbf{y} \mathbf{y}^T \right)$$

More importance to more frequently presented memories

More importance to more attractive spurious memories

THIS LOOKS LIKE AN EXPECTATION!

# **Hopfield nets: Optimizing W**

$$E(\mathbf{y}) = -\frac{1}{2}\mathbf{y}^T\mathbf{W}\mathbf{y} \qquad \widehat{\mathbf{W}} = \underset{\mathbf{w}}{\operatorname{argmin}} \sum_{\mathbf{y} \in \mathbf{Y}_P} E(\mathbf{y}) - \sum_{\mathbf{y} \notin \mathbf{Y}_P} E(\mathbf{y})$$

Update rule

$$\mathbf{W} = \mathbf{W} + \eta \left( \sum_{\mathbf{y} \in \mathbf{Y}_P} \alpha_{\mathbf{y}} \mathbf{y} \mathbf{y}^T - \sum_{\mathbf{y} \notin \mathbf{Y}_P} \beta(E(\mathbf{y})) \mathbf{y} \mathbf{y}^T \right)$$
$$\mathbf{W} = \mathbf{W} + \eta \left( E_{\mathbf{y} \sim \mathbf{Y}_P} \mathbf{y} \mathbf{y}^T - E_{\mathbf{y} \sim \mathbf{Y}} \mathbf{y} \mathbf{y}^T \right)$$

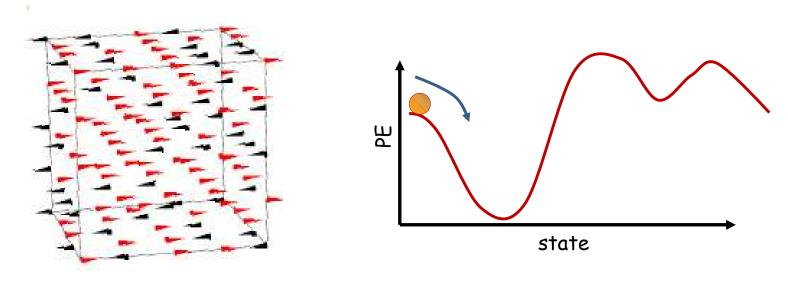
Natural distribution for variables: The Boltzmann Distribution

### From Analogy to Model

 The behavior of the Hopfield net is analogous to annealed dynamics of a spin glass characterized by a Boltzmann distribution

 So, let's explicitly model the Hopfield net as a distribution..

#### **Revisiting Thermodynamic Phenomena**



- Is the system actually in a specific state at any time?
- No the state is actually continuously changing
  - Based on the temperature of the system
    - At higher temperatures, state changes more rapidly
- What is actually being characterized is the *probability* of the state
  - And the expected value of the state

- A thermodynamic system at temperature T can exist in one of many states
  - Potentially infinite states
  - At any time, the probability of finding the system in state s at temperature T is  $P_T(s)$
- At each state s it has a potential energy  $E_s$
- The *internal energy* of the system, representing its capacity to do work, is the average:

$$U_T = \sum_{s} P_T(s) E_s$$

 The capacity to do work is counteracted by the internal disorder of the system, i.e. its entropy

$$H_T = -\sum_{s} P_T(s) \log P_T(s)$$

 The Helmholtz free energy of the system combines the two terms

$$F_T = U_T + kTH_T$$

$$= \sum_{s} P_T(s) E_s - kT \sum_{s} P_T(s) \log P_T(s)$$

$$F_T = \sum_{S} P_T(s) E_S - kT \sum_{S} P_T(s) \log P_T(s)$$

- A system held at a specific temperature anneals by varying the rate at which it visits the various states, to reduce the free energy in the system, until a minimum free-energy state is achieved
- The probability distribution of the states at steady state is known as the *Boltzmann distribution*

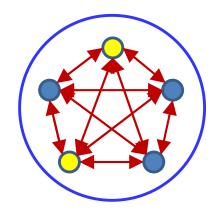
$$F_T = \sum_{s} P_T(s) E_s - kT \sum_{s} P_T(s) \log P_T(s)$$

• Minimizing this w.r.t  $P_T(s)$ , we get

$$P_T(s) = \frac{1}{Z} exp\left(\frac{-E_s}{kT}\right)$$

- Also known as the Gibbs distribution
- -Z is a normalizing constant
- Note the dependence on T
- A T = 0, the system will always remain at the lowest-energy configuration with prob = 1.

# The Energy of the Network

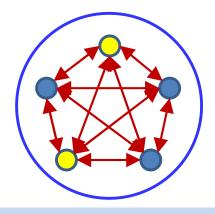


$$E(S) = -\sum_{i < j} w_{ij} s_i s_j - b_i s_i$$

$$P(S) = \frac{exp(-E(S))}{\sum_{S'} exp(-E(S'))}$$

- We can define the energy of the system as before
- Neurons are stochastic, with disorder or entropy
- The equilibribum probability distribution over states is the Boltzmann distribution at T=1
  - This is the probability of different states that the network will wander over at equilibrium

## The Hopfield net is a distribution



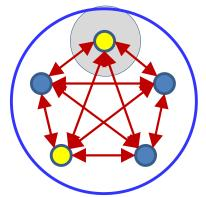
$$E(S) = -\sum_{i < j} w_{ij} s_i s_j - b_i s_i$$

$$P(S) = \frac{exp(-E(S))}{\sum_{S'} exp(-E(S'))}$$

- The stochastic Hopfield network models a probability distribution over states
  - Where a state is a binary string
  - Specifically, it models a Boltzmann distribution
  - The parameters of the model are the weights of the network
- The probability that (at equilibrium) the network will be in any state is P(S)
  - It is a *generative* model: generates states according to P(S)

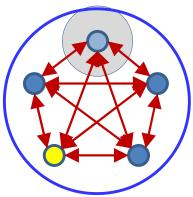
## The field at a single node

- Let S and S' be otherwise identical states that only differ in the i-th bit
  - S has i-th bit = +1 and S' has i-th bit = -1



$$P(S) = P(s_i = 1 | s_{j\neq i}) P(s_{j\neq i})$$

$$P(S') = P(s_i = -1 | s_{j\neq i}) P(s_{j\neq i})$$

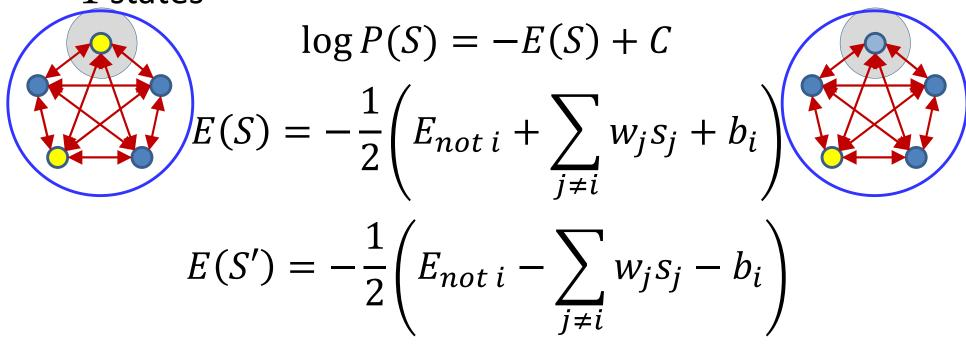


$$logP(S) - logP(S') = logP(s_i = 1|s_{j\neq i}) - logP(s_i = -1|s_{j\neq i})$$

$$logP(S) - logP(S') = log \frac{P(s_i = 1 | s_{j \neq i})}{1 - P(s_i = 1 | s_{j \neq i})}$$

# The field at a single node

Let S and S' be the states with the ith bit in the +1 and
 1 states



• 
$$logP(S) - logP(S') = E(S') - E(S) = \sum_{j \neq i} w_j s_j + b_i$$

## The field at a single node

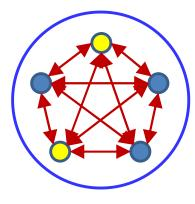
$$log\left(\frac{P(s_i = 1|s_{j\neq i})}{1 - P(s_i = 1|s_{j\neq i})}\right) = \sum_{j\neq i} w_j s_j + b_i$$

Giving us

$$P(s_i = 1 | s_{j \neq i}) = \frac{1}{1 + e^{-(\sum_{j \neq i} w_j s_j + b_i)}}$$

 The probability of any node taking value 1 given other node values is a logistic

# Redefining the network

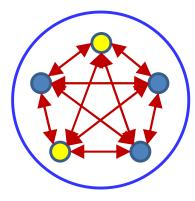


$$z_i = \sum_j w_{ji} s_j + b_i$$

$$P(s_i = 1 | s_{j \neq i}) = \frac{1}{1 + e^{-z_i}}$$

- First try: Redefine a regular Hopfield net as a stochastic system
- Each neuron is *now a stochastic unit* with a binary state  $s_i$ , which can take value 0 or 1 with a probability that depends on the local field
  - Note the slight change from Hopfield nets
  - Not actually necessary; only a matter of convenience

# The Hopfield net is a distribution

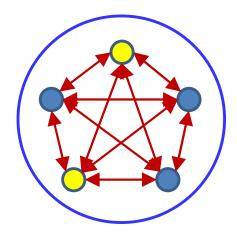


$$z_i = \sum_j w_{ji} s_j + b_i$$

$$P(s_i = 1 | s_{j \neq i}) = \frac{1}{1 + e^{-z_i}}$$

- The Hopfield net is a probability distribution over binary sequences
  - The Boltzmann distribution
- The conditional distribution of individual bits in the sequence is a logistic

## Running the network



$$z_i = \sum_j w_{ji} s_j + b_i$$

$$P(s_i = 1 | s_{j \neq i}) = \frac{1}{1 + e^{-z_i}}$$

- Initialize the neurons
- Cycle through the neurons and randomly set the neuron to 1 or -1 according to the probability given above
  - Gibbs sampling: Fix N-1 variables and sample the remaining variable
  - As opposed to energy-based update (mean field approximation): run the test  $z_i > 0$ ?
- After many many iterations (until "convergence"), sample the individual neurons

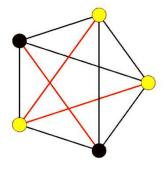
1. Initialize network with initial pattern

$$y_i(0) = x_i, \qquad 0 \le i \le N - 1$$

2. Iterate  $0 \le i \le N-1$ 

$$P = \sigma\left(\sum_{j \neq i} w_{ji} y_j\right)$$
$$y_i(t+1) \sim Binomial(P)$$

Assuming T = 1



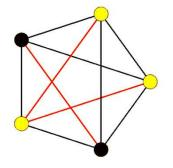
1. Initialize network with initial pattern

$$y_i(0) = x_i, \qquad 0 \le i \le N - 1$$

2. Iterate  $0 \le i \le N-1$ 

$$P = \sigma\left(\sum_{j \neq i} w_{ji} y_j\right)$$
$$y_i(t+1) \sim Binomial(P)$$

Assuming T = 1



- When do we stop?
- What is the final state of the system
  - How do we "recall" a memory?

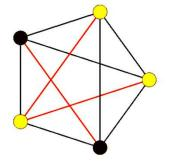
1. Initialize network with initial pattern

$$y_i(0) = x_i, \qquad 0 \le i \le N - 1$$

2. Iterate  $0 \le i \le N-1$ 

$$P = \sigma\left(\sum_{j \neq i} w_{ji} y_j\right)$$
$$y_i(t+1) \sim Binomial(P)$$

Assuming T = 1



- When do we stop?
- What is the final state of the system
  - How do we "recall" a memory?

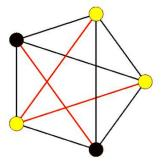
1. Initialize network with initial pattern

$$y_i(0) = x_i, \qquad 0 \le i \le N - 1$$

Assuming T = 1

2. Iterate  $0 \le i \le N-1$ 

$$P = \sigma\left(\sum_{j \neq i} w_{ji} y_j\right)$$
$$y_i(t+1) \sim Binomial(P)$$



- Let the system evolve to "equilibrium"
- Let  $y_0, y_1, y_2, ..., y_L$  be the sequence of values (L large)
- Final predicted configuration: from the average of the final few iterations

$$\mathbf{y} = \left(\frac{1}{M} \sum_{t=L-M+1}^{L} \mathbf{y}_{t}\right) > 0?$$

- Estimates the probability that the bit is 1.0.
- If it is greater than 0.5, sets it to 1.0

#### **Evolution of the stochastic network**

1. Initialize network with initial pattern

$$y_i(0) = x_i, \qquad 0 \le i \le N - 1$$

2. For  $T = T_0 down to T_{min}$ 

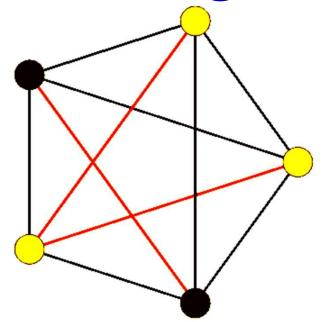
Noisy pattern completion: Initialize the entire network and let the entire network evolve

Pattern completion: Fix the "seen" bits and only let the "unseen" bits evolve

- Let the system evolve to "equilibrium"
- Let  $y_0, y_1, y_2, ..., y_L$  be the sequence of values (L large)
- Final predicted configuration: from the average of the final few iterations

$$\mathbf{y} = \left(\frac{1}{M} \sum_{t=L-M+1}^{L} \mathbf{y}_{t}\right) > 0?$$

# Including a "Temperature" term

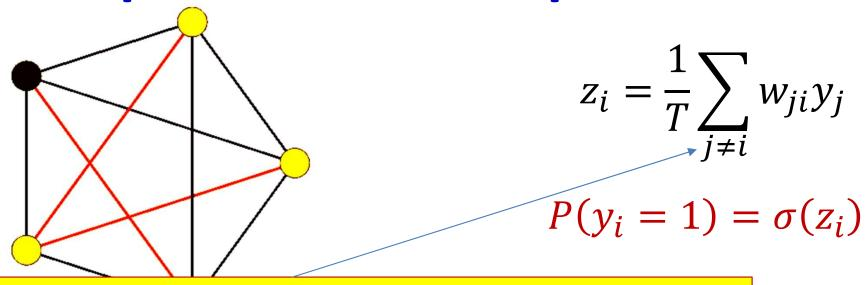


$$z_i = \frac{1}{T} \sum_{j \neq i} w_{ij} y_j$$

$$P(y_i = 1) = \sigma(z_i)$$

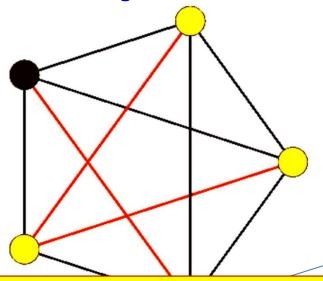
$$P(y_i = 0) = 1 - \sigma(z_i)$$

- Including a temperature term in computing the local field
  - This is much more in accord with Thermodynamic models
- At  $T=\infty$  the energy "surface" will be flat. At T=1 the surface will be the usual energy surface
  - This can be used to improve the likelihood of finding good (or optimal) minimum-energy states



The field quantifies the energy difference obtained by flipping the current unit

- Including a temperature term in computing the local field
  - This is much more in accord with Thermodynamic models
- At  $T=\infty$  the energy "surface" will be flat. At T=1 the surface will be the usual energy surface
  - This can be used to improve the likelihood of finding good (or optimal) minimum-energy states

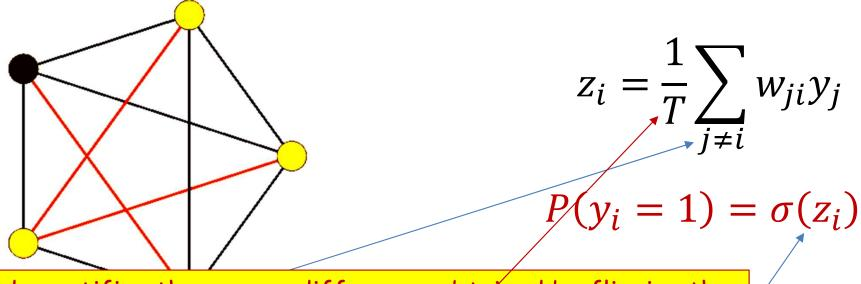


$$z_i = \frac{1}{T} \sum_{j \neq i} w_{ji} y_j$$

$$P(y_i = 1) = \sigma(z_i)$$

The field quantifies the energy difference obtained by flipping the current unit

- Including a temperature term in computing the local field If the difference is not large, the probability of flipping approaches 0.5 This is much more in accord with mermodynamic moders
  - At  $T=\infty$  the energy "surface" will be flat. At T=1 the surface will be the usual energy surface
    - This can be used to improve the likelihood of finding good (or optimal) minimum-energy states



The field quantifies the energy difference obtained by flipping the current unit

Including a temperature term in computing the local field If the difference is not large, the probability of flipping approaches 0.5

T is a "temperature" parameter: increasing it moves the probability of the bits towards 0.5

At T=1.0 we get the traditional definition of field and energy At T=0, we get deterministic Hopfield behavior

This can be used to improve the likelihood of finding good (or optimal) minimum-energy states

### **Annealing**

1. Initialize network with initial pattern

$$y_i(0) = x_i, \qquad 0 \le i \le N - 1$$

$$0 \le i \le N - 1$$

- 2. For  $T = T_0 down to T_{min}$ 
  - i. For iter 1..L

a) For 
$$0 \le i \le N - 1$$

$$P = \sigma\left(\frac{1}{T}\sum_{j \ne i} w_{ji}y_j\right)$$

$$y_i(t+1) \sim Binomial(P)$$

- Let the system evolve to "equilibrium"
- Let  $y_0, y_1, y_2, ..., y_L$  be the sequence of values (L large)
- Final predicted configuration: from the average of the final few iterations

$$\mathbf{y} = \left(\frac{1}{M} \sum_{t=L-M+1}^{L} \mathbf{y}_{t}\right) > 0?$$

1. Initialize network with initial pattern

$$y_i(0) = x_i, \qquad 0 \le i \le N - 1$$

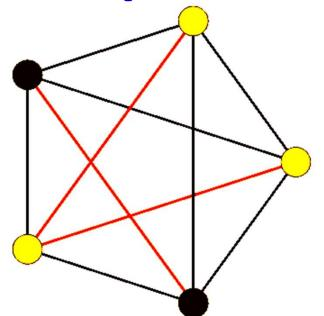
- 2. For  $T = T_0 down to T_{min}$ 
  - i. For iter 1..L

a) For 
$$0 \le i \le N-1$$

$$P = \sigma\left(\frac{1}{T}\sum_{j \ne i} w_{ji}y_j\right)$$

$$y_i(t+1) \sim Binomial(P)$$

- When do we stop?
- What is the final state of the system
  - How do we "recall" a memory?

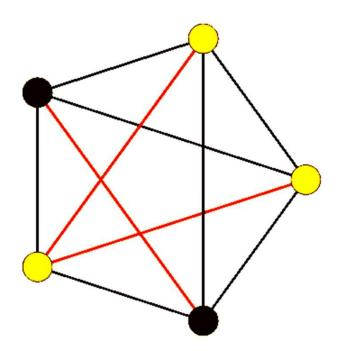


$$z_i = \frac{1}{T} \sum_{j \neq i} w_{ji} y_j$$

$$P(y_i = 1 | y_{j \neq i}) = \sigma(z_i)$$

- The probability of each neuron is given by a conditional distribution
- What is the overall probability of the entire set of neurons taking any configuration y

## The overall probability



$$z_i = \frac{1}{T} \sum_{j \neq i} w_{ji} y_j$$

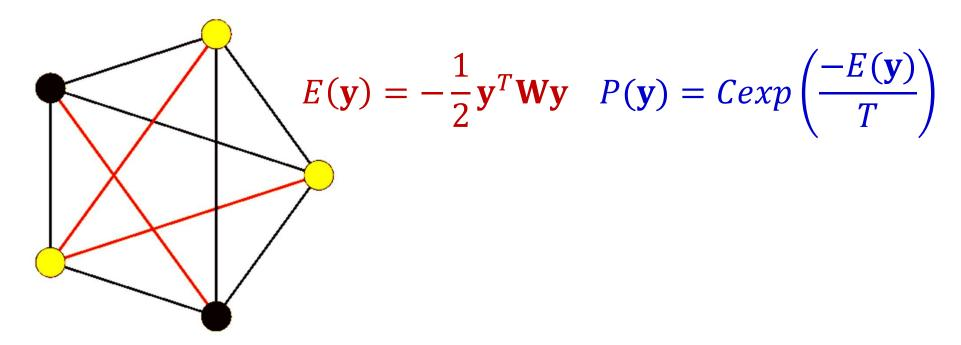
$$P(y_i = 1 | y_{j \neq i}) = \sigma(z_i)$$

• The probability of any state **y** can be shown to be given by the *Boltzmann distribution* 

$$E(\mathbf{y}) = -\frac{1}{2}\mathbf{y}^T\mathbf{W}\mathbf{y}$$
  $P(\mathbf{y}) = Cexp\left(\frac{-E(\mathbf{y})}{T}\right)$ 

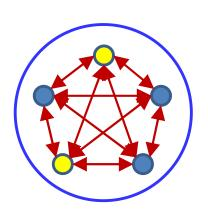
Minimizing energy maximizes log likelihood

## The overall probability



- Stop when the running average of the log probability of patterns stops increasing
  - I.e. when the (running average) of the energy of the patterns stops decreasing

## The Hopfield net is a distribution



$$z_i = \frac{1}{T} \sum_j w_{ji} s_j$$


$$P(s_i = 1 | s_{j \neq i}) = \frac{1}{1 + e^{-z_i}}$$

- The Hopfield net is a probability distribution over binary sequences
  - The Boltzmann distribution

$$E(\mathbf{y}) = -\frac{1}{2}\mathbf{y}^{T}\mathbf{W}\mathbf{y}$$
$$P(\mathbf{y}) = Cexp\left(-\frac{E(\mathbf{y})}{T}\right)$$

- The parameter of the distribution is the weights matrix  $\mathbf{W}$
- The *conditional* distribution of individual bits in the sequence is a logistic
- We will call this a Boltzmann machine

#### The Boltzmann Machine



$$z_i = \frac{1}{T} \sum_j w_{ji} s_j$$

$$P(s_i = 1 | s_{j \neq i}) = \frac{1}{1 + e^{-z_i}}$$

- The entire model can be viewed as a generative model
- Has a probability of producing any binary vector y:

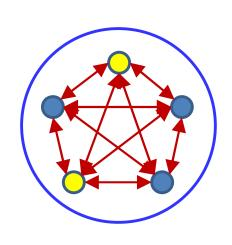
$$E(\mathbf{y}) = -\frac{1}{2}\mathbf{y}^{T}\mathbf{W}\mathbf{y}$$
$$P(\mathbf{y}) = Cexp\left(-\frac{E(\mathbf{y})}{T}\right)$$

### Training the model

 How does the probabilistic view affect how we train the model?

Not much...

# Training the network



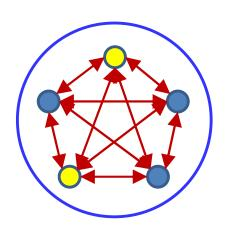
$$E(S) = -\sum_{i < j} w_{ij} s_i s_j$$

$$P(S) = \frac{exp(-E(S))}{\sum_{S'} exp(-E(S'))}$$

$$P(S) = \frac{exp(\sum_{i < j} w_{ij} s_i s_j)}{\sum_{S'} exp(\sum_{i < j} w_{ij} s'_i s'_j)}$$

- Training a Hopfield net: Must learn weights to "remember" target states and "dislike" other states
  - "State" == binary pattern of all the neurons
- Training Boltzmann machine: Must learn weights to assign a desired probability distribution to states
  - (vectors y, which we will now calls S because I'm too lazy to normalize the notation)
  - This should assign more probability to patterns we "like" (or try to memorize) and less to other patterns

# Training the network



$$E(S) = -\sum_{i < j} w_{ij} s_i s_j$$

$$P(S) = \frac{exp(-E(S))}{\sum_{S'} exp(-E(S'))}$$

$$P(S) = \frac{exp(\sum_{i < j} w_{ij} s_i s_j)}{\sum_{S'} exp(\sum_{i < j} w_{ij} s'_i s'_j)}$$

- Must train the network to assign a desired probability distribution to states
- Given a set of "training" inputs  $S_1, ..., S_N$ 
  - Assign higher probability to patterns seen more frequently
  - Assign lower probability to patterns that are not seen at all
- Alternately viewed: maximize likelihood of stored states

### Maximum Likelihood Training

$$\log(P(S)) = \left(\sum_{i < j} w_{ij} s_i s_j\right) - \log\left(\sum_{S'} exp\left(\sum_{i < j} w_{ij} s_i' s_j'\right)\right)$$

$$\mathcal{L} = \frac{1}{N} \sum_{S \in \mathbf{S}} \log(P(S))$$

 $\mathcal{L} = \frac{1}{N} \sum_{S \in S} \log(P(S))$  Average log likelihood of training vectors (to be maximized)

$$= \frac{1}{N} \sum_{S} \left( \sum_{i < j} w_{ij} s_i s_j \right) - \log \left( \sum_{S'} exp \left( \sum_{i < j} w_{ij} s_i' s_j' \right) \right)$$

- Maximize the average log likelihood of all "training" vectors  $S = \{S_1, S_2, ..., SN\}$ 
  - In the first summation,  $s_i$  and  $s_i$  are bits of S
  - In the second,  $s_i$  and  $s_i$  are bits of S'

#### Maximum Likelihood Training

$$\mathcal{L} = \frac{1}{N} \sum_{S} \left( \sum_{i < j} w_{ij} s_i s_j \right) - \log \left( \sum_{S'} exp \left( \sum_{i < j} w_{ij} s_i' s_j' \right) \right)$$

$$\frac{d\mathcal{L}}{dw_{ij}} = \frac{1}{N} \sum_{S} s_i s_j -???$$

- We will use gradient ascent, but we run into a problem...
- The first term is just the average  $s_i s_j$  over all training patterns
- But the second term is summed over all states
  - Of which there can be an exponential number!

#### The second term

$$\frac{d\log(\sum_{S'} exp(\sum_{i < j} w_{ij} s_i' s_j'))}{dw_{ij}} = \frac{1}{\sum_{S''} exp(\sum_{i < j} w_{ij} s_i'' s_j'')} \frac{d\sum_{S'} exp(\sum_{i < j} w_{ij} s_i' s_j')}{dw_{ij}}$$

$$= \frac{1}{\sum_{S''} exp\left(\sum_{i < j} w_{ij} s_i'' s_j''\right)} \sum_{S'} exp\left(\sum_{i < j} w_{ij} s_i' s_j'\right) s_i' s_j'$$

$$\frac{d\log(\sum_{S'} exp(\sum_{i < j} w_{ij} s_i' s_j'))}{dw_{ij}} = \sum_{S'} \frac{exp(\sum_{i < j} w_{ij} s_i' s_j')}{\sum_{S''} exp(\sum_{i < j} w_{ij} s_i' s_j')} s_i' s_j'$$

#### The second term

$$\frac{d\log(\sum_{S'} exp(\sum_{i < j} w_{ij} s_i' s_j'))}{dw_{ij}} = \frac{1}{\sum_{S''} exp(\sum_{i < j} w_{ij} s_i'' s_j')} \frac{d\sum_{S'} exp(\sum_{i < j} w_{ij} s_i' s_j')}{dw_{ij}}$$

$$= \frac{1}{\sum_{S''} exp\left(\sum_{i < j} w_{ij} s_i'' s_j''\right)} \sum_{S'} exp\left(\sum_{i < j} w_{ij} s_i' s_j'\right) s_i' s_j'$$

$$\frac{d\log(\sum_{S'} exp(\sum_{i < j} w_{ij} s_i' s_j'))}{dw_{ij}} = \sum_{S'} \frac{exp(\sum_{i < j} w_{ij} s_i' s_j')}{\sum_{S''} exp(\sum_{i < j} w_{ij} s_i' s_j')} s_i' s_j'$$

P(S')

#### The second term

$$\frac{d\log(\sum_{S'} exp(\sum_{i < j} w_{ij} s_i' s_j'))}{dw_{ij}} = \frac{1}{\sum_{S''} exp(\sum_{i < j} w_{ij} s_i' s_j')} \frac{d\sum_{S'} exp(\sum_{i < j} w_{ij} s_i' s_j')}{dw_{ij}}$$

$$= \frac{1}{\sum_{S''} exp\left(\sum_{i < j} w_{ij} s_i'' s_j'\right)} \sum_{S'} exp\left(\sum_{i < j} w_{ij} s_i' s_j'\right) s_i' s_j'$$

$$\frac{d\log(\sum_{S'} exp(\sum_{i < j} w_{ij} s_i' s_j'))}{dw_{ij}} = \sum_{S'} \frac{exp(\sum_{i < j} w_{ij} s_i' s_j')}{\sum_{S''} exp(\sum_{i < j} w_{ij} s_i' s_j')} s_i' s_j'$$

$$\frac{d\log(\sum_{S'} exp(\sum_{i < j} w_{ij} s_i' s_j'))}{dw_{ij}} = \sum_{S'} P(S') s_i' s_j'$$

#### The second term

$$\frac{d\log(\sum_{S'} exp(\sum_{i < j} w_{ij} s_i' s_j'))}{dw_{ij}} = \sum_{S'} P(S') s_i' s_j'$$

- The second term is simply the *expected value* of  $s_i s_j$ , over all possible values of the state
- We cannot compute it exhaustively, but we can compute it by sampling!

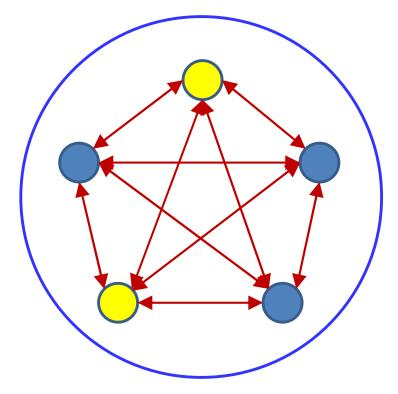
## Estimating the second term

$$\frac{d\log(\sum_{S'} exp(\sum_{i < j} w_{ij} s'_{i} s'_{j}))}{dw_{ij}} = \sum_{S'} P(S') s'_{i} s'_{j}$$

$$\sum_{S'} P(S') s_i' s_j' \approx \frac{1}{M} \sum_{S' \in \mathbf{S}_{samples}} s_i' s_j'$$

- The expectation can be estimated as the average of samples drawn from the distribution
- Question: How do we draw samples from the Boltzmann distribution?
  - How do we draw samples from the network?

#### The simulation solution



- Initialize the network randomly and let it "evolve"
  - By probabilistically selecting state values according to our model
- After many many epochs, take a snapshot of the state
- Repeat this many many times
- Let the collection of states be

$$\mathbf{S}_{simul} = \{S_{simul,1}, S_{simul,1=2}, \dots, S_{simul,M}\}$$

# The simulation solution for the second term

$$\frac{d\log(\sum_{S'} exp(\sum_{i < j} w_{ij} s'_{i} s'_{j}))}{dw_{ij}} = \sum_{S'} P(S') s'_{i} s'_{j}$$

$$\sum_{S'} P(S') s_i' s_j' \approx \frac{1}{M} \sum_{S' \in \mathbf{S}_{simul}} s_i' s_j'$$

 The second term in the derivative is computed as the average of sampled states when the network is running "freely"

### Maximum Likelihood Training

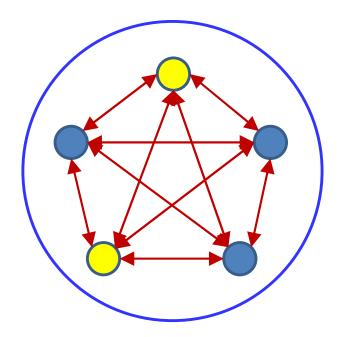
Sampled estimate

$$\frac{d\langle \log(P(\mathbf{S}))\rangle}{dw_{ij}} = \frac{1}{N} \sum_{S} s_i s_j - \frac{1}{M} \sum_{S' \in \mathbf{S}_{simul}} s'_i s'_j$$

$$w_{ij} = w_{ij} + \eta \frac{d\langle \log(P(\mathbf{S})) \rangle}{dw_{ij}}$$

The overall gradient ascent rule

## **Overall Training**

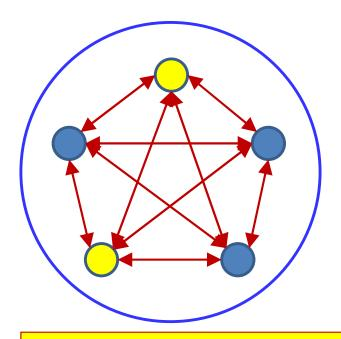


$$\frac{d\langle \log(P(\mathbf{S}))\rangle}{dw_{ij}} = \frac{1}{N} \sum_{S} s_i s_j - \frac{1}{M} \sum_{S' \in \mathbf{S}_{simul}} s'_i s'_j$$

$$w_{ij} = w_{ij} + \eta \frac{d\langle \log(P(\mathbf{S})) \rangle}{dw_{ij}}$$

- Initialize weights
- Let the network run to obtain simulated state samples
- Compute gradient and update weights
- Iterate

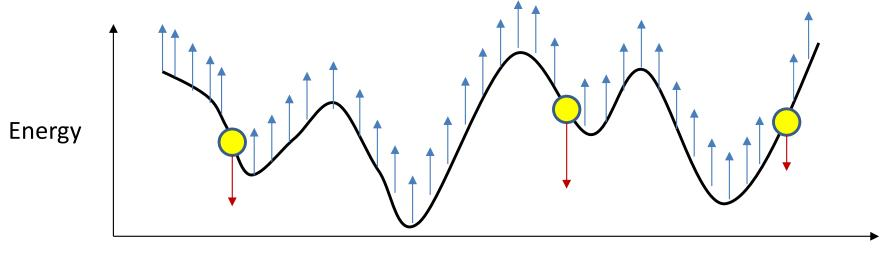
## **Overall Training**



$$\frac{d\langle \log(P(\mathbf{S}))\rangle}{dw_{ij}} = \frac{1}{N} \sum_{S} s_i s_j - \frac{1}{M} \sum_{S' \in \mathbf{S}_{simul}} s'_i s'_j$$

$$w_{ij} = w_{ij} + \eta \frac{d\langle \log(P(\mathbf{S})) \rangle}{dw_{ij}}$$

Note the similarity to the update rule for the Hopfield network




state

# Adding Capacity to the Hopfield Network / Boltzmann Machine


- The network can store up to N N-bit patterns
- How do we increase the capacity

## **Expanding the network**




 Add a large number of neurons whose actual values you don't care about!

## **Expanded Network**



- New capacity:  $\sim (N + K)$  patterns
  - Although we only care about the pattern of the first N neurons
  - We're interested in N-bit patterns

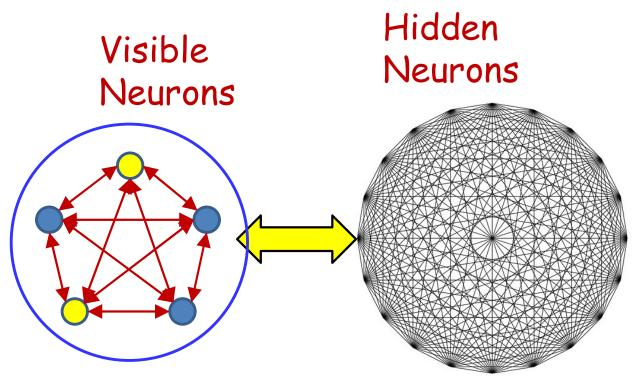
## **Terminology**



#### Terminology:

- The neurons that store the actual patterns of interest: Visible neurons
- The neurons that only serve to increase the capacity but whose actual values are not important: Hidden neurons
- These can be set to anything in order to store a visible pattern

## Training the network

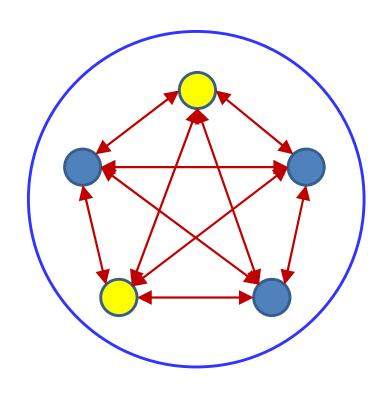


- For a given pattern of visible neurons, there are any number of hidden patterns (2<sup>K</sup>)
- Which of these do we choose?
  - Ideally choose the one that results in the lowest energy
  - But that's an exponential search space!

## The patterns

- In fact we could have multiple hidden patterns coupled with any visible pattern
  - These would be multiple stored patterns that all give the same visible output
  - How many do we permit
- Do we need to specify one or more particular hidden patterns?
  - How about all of them
  - What do I mean by this bizarre statement?

#### **Boltzmann machine without hidden**



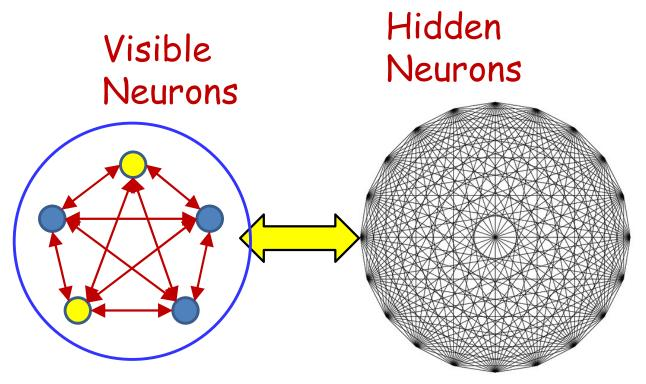
#### <u>units</u>

$$\frac{d\langle \log(P(\mathbf{S}))\rangle}{dw_{ij}} = \frac{1}{N} \sum_{S} s_i s_j - \frac{1}{M} \sum_{S' \in \mathbf{S}_{simul}} s'_i s'_j$$

$$w_{ij} = w_{ij} + \eta \frac{d\langle \log(P(\mathbf{S})) \rangle}{dw_{ij}}$$

- This basic framework has no hidden units
- Extended to have hidden units

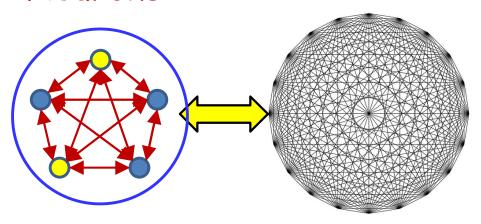
#### With hidden neurons



- Now, with hidden neurons the complete state pattern for even the training patterns is unknown
  - Since they are only defined over visible neurons

### With hidden neurons

Visible Neurons Hidden Neurons



$$P(S) = \frac{exp(-E(S))}{\sum_{S'} exp(-E(S'))}$$

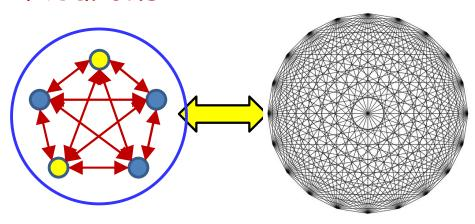
$$P(S) = P(V, H)$$

$$P(V) = \sum_{H} P(S)$$

- We are interested in the *marginal* probabilities over *visible* bits
  - We want to learn to represent the visible bits
  - The hidden bits are the "latent" representation learned by the network
- S = (V, H)
  - -V = visible bits
  - -H = hidden bits

### With hidden neurons

Visible Neurons Hidden Neurons



$$P(S) = \frac{exp(-E(S))}{\sum_{S'} exp(-E(S'))}$$

$$P(S) = P(V, H)$$

$$P(V) = \sum_{H} P(S)$$

- We are interested in the marginal probabilities over visible bits
  - We want to learn to represent the visible bits
  - The hidden bits are the "latent" representation learned by the network

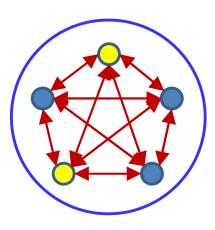
• 
$$S = (V, H)$$

- -V = visible bits
- -H = hidden bits

Must train to maximize probability of desired patterns of *visible* bits

## Training the network

#### Visible Neurons



$$E(S) = -\sum_{i < j} w_{ij} s_i s_j$$

$$P(S) = \frac{exp(\sum_{i < j} w_{ij} s_i s_j)}{\sum_{S'} exp(\sum_{i < j} w_{ij} s'_i s'_j)}$$

$$P(V) = \sum_{H} \frac{exp(\sum_{i < j} w_{ij} s_i s_j)}{\sum_{S'} exp(\sum_{i < j} w_{ij} s'_i s'_j)}$$

- Must train the network to assign a desired probability distribution to visible states
- Probability of visible state sums over all hidden states

## Maximum Likelihood Training

$$\log(P(V)) = \log\left(\sum_{H} exp\left(\sum_{i < j} w_{ij} s_i s_j\right)\right) - \log\left(\sum_{S'} exp\left(\sum_{i < j} w_{ij} s_i' s_j'\right)\right)$$

$$\mathcal{L} = \frac{1}{N} \sum_{V \in \mathbf{V}} \log(P(V))$$
 Average log likelihood of training vectors (to be maximized)

$$= \frac{1}{N} \sum_{V \in \mathbf{V}} \log \left( \sum_{H} exp \left( \sum_{i < j} w_{ij} s_i s_j \right) \right) - \log \left( \sum_{S'} exp \left( \sum_{i < j} w_{ij} s_i' s_j' \right) \right)$$

- Maximize the average log likelihood of all visible bits of "training" vectors  $\mathbf{V} = \{V_1, V_2, \dots, V_N\}$ 
  - The first term also has the same format as the second term
    - Log of a sum
  - Derivatives of the first term will have the same form as for the second term

## Maximum Likelihood Training

$$\mathcal{L} = \frac{1}{N} \sum_{V \in \mathbf{V}} \log \left( \sum_{H} exp\left( \sum_{i < j} w_{ij} s_i s_j \right) \right) - \log \left( \sum_{S'} exp\left( \sum_{i < j} w_{ij} s_i' s_j' \right) \right)$$

$$\frac{d\mathcal{L}}{dw_{ij}} = \frac{1}{N} \sum_{V \in \mathbf{V}} \sum_{H} \frac{exp(\sum_{k < l} w_{kl} s_k s_l)}{\sum_{H'} exp(\sum_{k < l} w_{kl} s_k^{"} s_l^{"})} s_i s_j - \sum_{S'} \frac{exp(\sum_{k < l} w_{kl} s_k' s_l')}{\sum_{S''} exp(\sum_{k < l} w_{ij} s_k^{"} s_l^{"})} s_i' s_j'$$

$$\frac{d\mathcal{L}}{dw_{ij}} = \frac{1}{N} \sum_{V \in \mathbf{V}} \sum_{H} P(S|V) s_i s_j - \sum_{S'} P(S') s_i' s_j'$$

- We've derived this math earlier
- But now both terms require summing over an exponential number of states
  - The first term fixes visible bits, and sums over all configurations of hidden states for each visible configuration in our training set
  - But the second term is summed over all states

#### The simulation solution

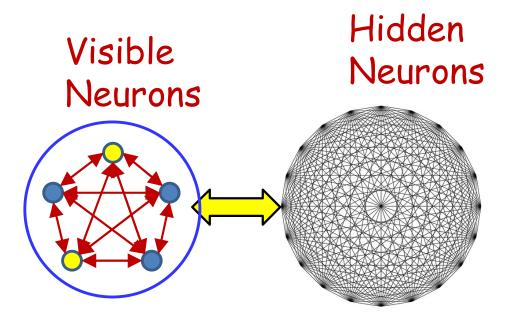
$$\frac{d\mathcal{L}}{dw_{ij}} = \frac{1}{N} \sum_{V \in \mathbf{V}} \sum_{H} P(S|V) s_i s_j - \sum_{S'} P(S') s_i' s_j'$$

$$\sum_{H} P(S|V) s_i s_j \approx \frac{1}{K} \sum_{H \in \mathbf{H}_{simul}} s_i s_j$$

$$\sum_{S'} P(S') s_i' s_j' \approx \frac{1}{M} \sum_{S' \in \mathbf{S}_{simul}} s_i' s_j'$$

- The first term is computed as the average sampled hidden state with the visible bits fixed
- The second term in the derivative is computed as the average of sampled states when the network is running "freely"

#### **More simulations**



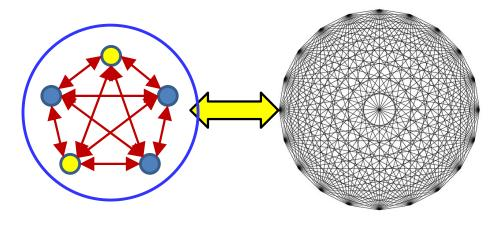
$$P(S) = \frac{exp(-E(S))}{\sum_{S'} exp(-E(S'))}$$

$$P(V) = \sum_{H} P(S)$$

- Maximizing the marginal probability of V requires summing over all values of H
  - An exponential state space
  - So we will use simulations again

## Step 1

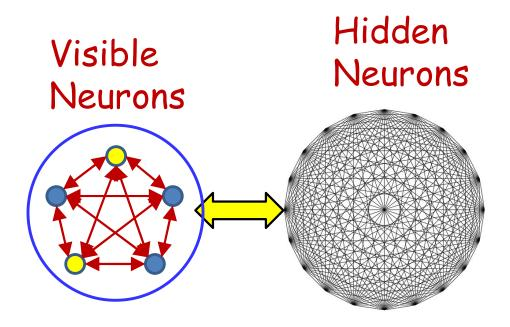
Visible Neurons Hidden Neurons



- For each training pattern  $V_i$ 
  - Fix the visible units to  $V_i$
  - Let the hidden neurons evolve from a random initial point to generate  $\mathcal{H}_i$
  - Generate  $S_i = [V_i, H_i]$
- Repeat K times to generate synthetic training

$$\mathbf{S} = \{S_{1,1}, S_{1,2}, \dots, S_{1K}, S_{2,1}, \dots, S_{N,K}\}$$

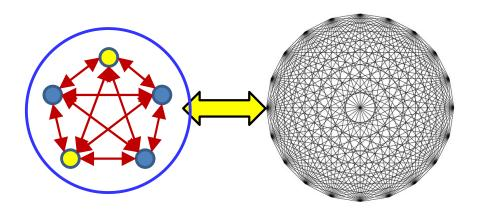
## Step 2



 Now unclamp the visible units and let the entire network evolve several times to generate

$$\mathbf{S}_{simul} = \{S_{simul,1}, S_{simul,1=2}, \dots, S_{simul,M}\}$$

#### **Gradients**

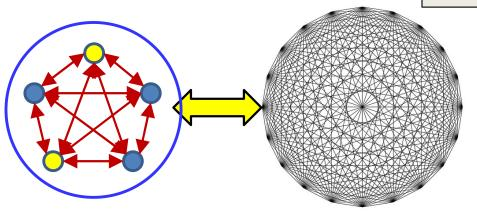


$$\frac{d\langle \log(P(\mathbf{S}))\rangle}{dw_{ij}} = \frac{1}{NK} \sum_{\mathbf{S}} s_i s_j - \frac{1}{M} \sum_{S' \in \mathbf{S}_{simul}} s'_i s'_j$$

 Gradients are computed as before, except that the first term is now computed over the expanded training data

## **Overall Training**

$$\frac{d\langle \log(P(\mathbf{S}))\rangle}{dw_{ij}} = \frac{1}{NK} \sum_{\mathbf{S}} s_i s_j - \frac{1}{M} \sum_{S' \in \mathbf{S}_{simul}} s'_i s'_j$$



$$w_{ij} = w_{ij} - \eta \frac{d\langle \log(P(\mathbf{S})) \rangle}{dw_{ij}}$$

- Initialize weights
- Run simulations to get clamped and unclamped training samples
- Compute gradient and update weights
- Iterate

#### **Boltzmann machines**

- Stochastic extension of Hopfield nets
- Enables storage of many more patterns than Hopfield nets
- But also enables computation of probabilities of patterns, and completion of pattern

### **Boltzmann machines: Overall**

$$z_i = \sum_j w_{ji} s_i + b_i$$

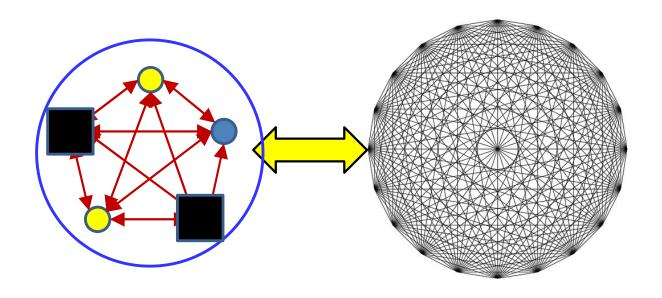
$$P(s_i = 1) = \frac{1}{1 + e^{-z_i}}$$

$$\frac{d\langle \log(P(\mathbf{S}))\rangle}{dw_{ij}} = \frac{1}{NK} \sum_{\mathbf{S}} s_i s_j - \frac{1}{M} \sum_{S' \in \mathbf{S}_{simul}} s'_i s'_j$$

$$w_{ij} = w_{ij} - \eta \frac{d\langle \log(P(\mathbf{S})) \rangle}{dw_{ij}}$$


- Training: Given a set of training patterns
  - Which could be repeated to represent relative probabilities
- Initialize weights
- Run simulations to get clamped and unclamped training samples
- Compute gradient and update weights
- Iterate

#### **Boltzmann machines: Overall**



- Running: Pattern completion
  - "Anchor" the known visible units
  - Let the network evolve
  - Sample the unknown visible units
    - Choose the most probable value

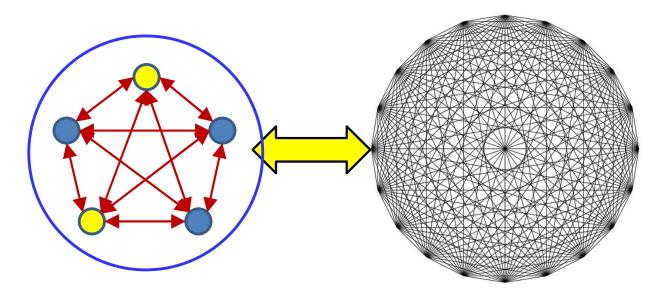
## **Applications**



Hopfield network reconstructing degraded images from noisy (top) or partial (bottom) cues.

- Filling out patterns
- Denoising patterns
- Computing conditional probabilities of patterns
- Classification!!
  - How?

#### **Boltzmann machines for classification**



#### Training patterns:

- $[f_1, f_2, f_3, ...., class]$
- Features can have binarized or continuous valued representations
- Classes have "one hot" representation

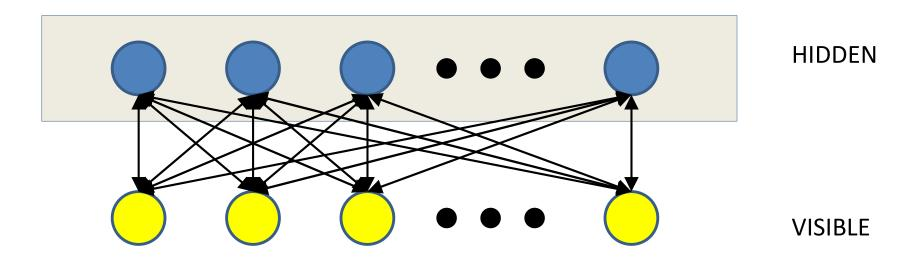
#### • Classification:

- Given features, anchor features, estimate a posteriori probability distribution over classes
  - Or choose most likely class

#### **Boltzmann machines: Issues**

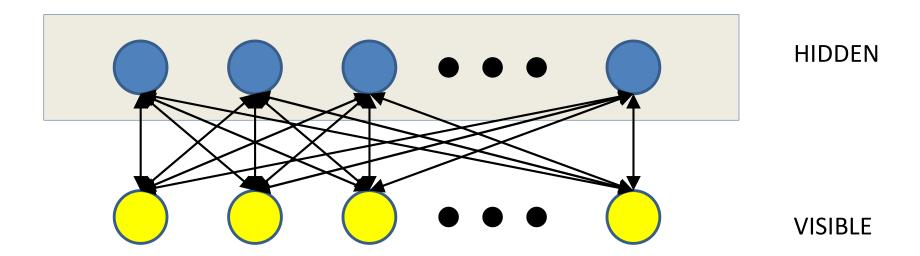
- Training takes for ever
- Doesn't really work for large problems
  - A small number of training instances over a small number of bits

# Solution: *Restricted* Boltzmann Machines



- Partition visible and hidden units
  - Visible units ONLY talk to hidden units
  - Hidden units ONLY talk to visible units
- Restricted Boltzmann machine...
  - Originally proposed as "Harmonium Models" by Paul Smolensky

# Solution: Restricted Boltzmann Machines

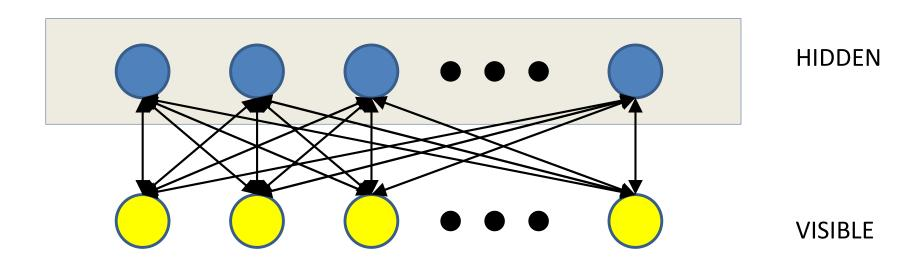


$$z_i = \sum_j w_{ji} s_i + b_i$$

$$P(s_i = 1) = \frac{1}{1 + e^{-z_i}}$$

- Still obeys the same rules as a regular Boltzmann machine
- But the modified structure adds a big benefit..

## Solution: Restricted Boltzmann **Machines**



HIDDEN

$$z_i = \sum_j w_{ji} v_i + b_i$$

$$z_i = \sum_i w_{ji} v_i + b_i$$
  $P(h_i = 1) = \frac{1}{1 + e^{-z_i}}$ 

**VISIBLE** 

$$y_i = \sum_j w_{ji} h_i + b_i$$

$$y_i = \sum_i w_{ji} h_i + b_i$$
  $P(v_i = 1) = \frac{1}{1 + e^{-y_i}}$ 

# Recap: Training full Boltzmann machines: Step 1

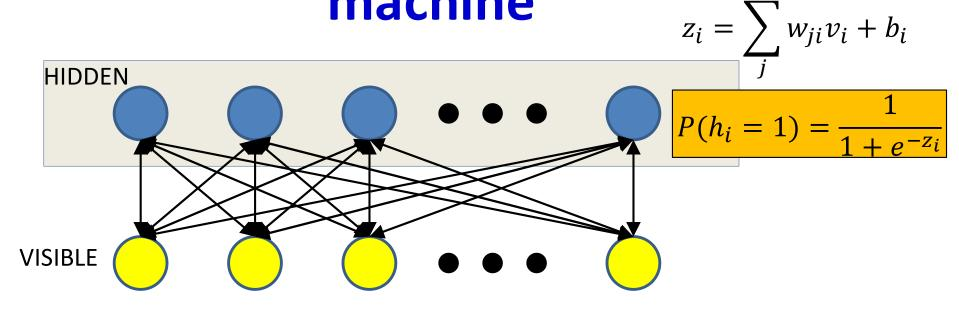
Visible Neurons

Hidden Neurons

- For each training pattern  $V_i$ 
  - Fix the visible units to  $V_i$
  - Let the hidden neurons evolve from a random initial point to generate  $H_i$
  - Generate  $S_i = [V_i, H_i]$
- Repeat K times to generate synthetic training

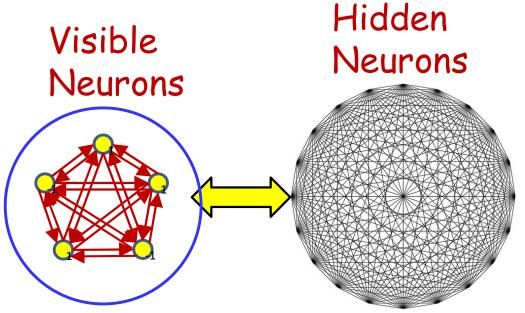
$$\mathbf{S} = \{S_{1,1}, S_{1,2}, \dots, S_{1K}, S_{2,1}, \dots, S_{N,K}\}$$

## Sampling: Restricted Boltzmann machine



- For each sample:
  - Anchor visible units
  - Sample from hidden units
  - No looping!!

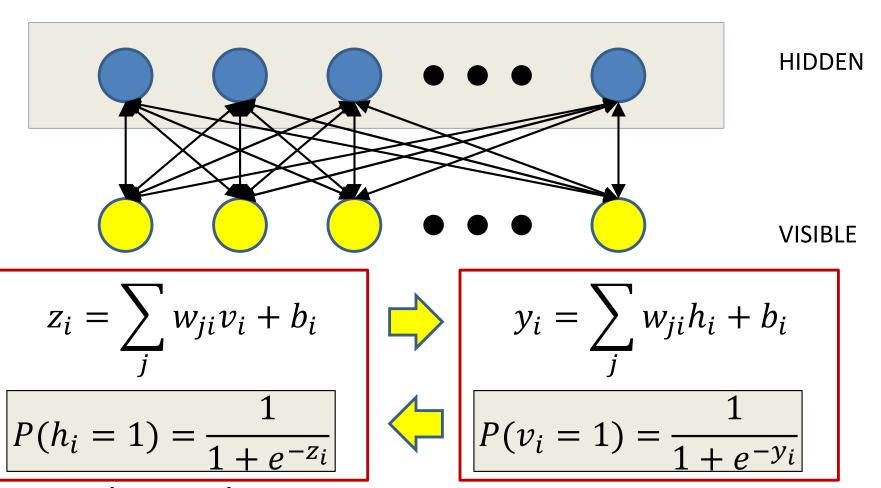
# Recap: Training full Boltzmann machines: Step 2



 Now unclamp the visible units and let the entire network evolve several times to generate

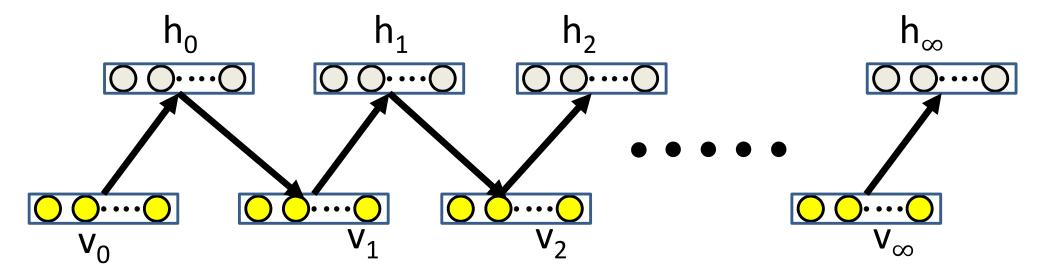
$$\mathbf{S}_{simul} = \{S_{simul,1}, S_{simul,1=2}, \dots, S_{simul,M}\}$$

## Sampling: Restricted Boltzmann machine



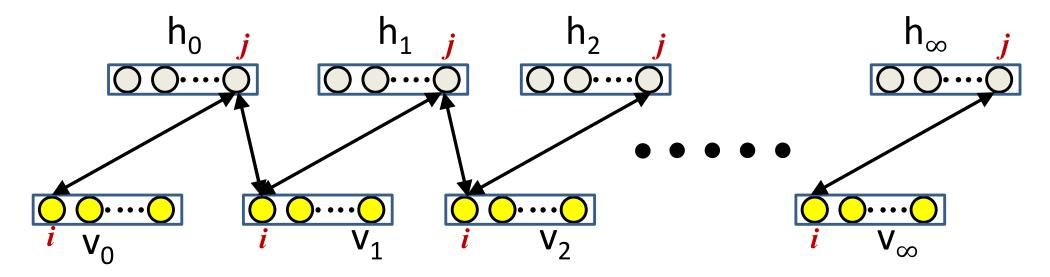
- For each sample:
  - Iteratively sample hidden and visible units for a long time
  - Draw final sample of both hidden and visible units

#### Pictorial representation of RBM training



- For each sample:
  - Initialize  $V_0$  (visible) to training instance value
  - Iteratively generate hidden and visible units
    - For a very long time

#### Pictorial representation of RBM training



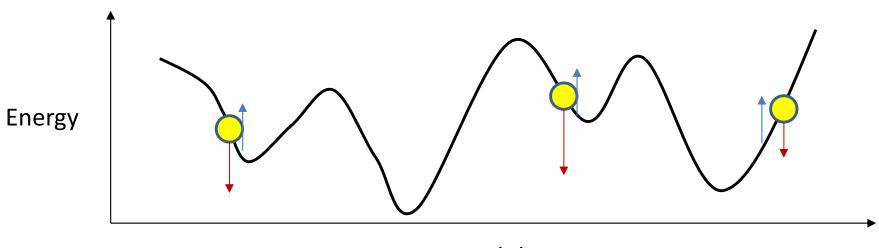
 Gradient (showing only one edge from visible node i to hidden node j)

$$\frac{\partial \log p(v)}{\partial w_{ij}} = \langle v_i h_j \rangle^0 - \langle v_i h_j \rangle^\infty$$

•  $\langle v_i, h_j \rangle$  represents average over many generated training samples

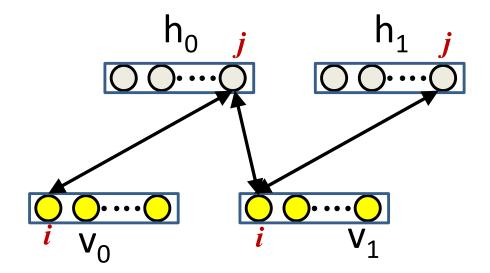
## **Recall: Hopfield Networks**

- Really no need to raise the entire surface, or even every valley
- Raise the neighborhood of each target memory
  - Sufficient to make the memory a valley
  - The broader the neighborhood considered, the broader the valley



187

### **A Shortcut: Contrastive Divergence**



Sufficient to run one iteration!

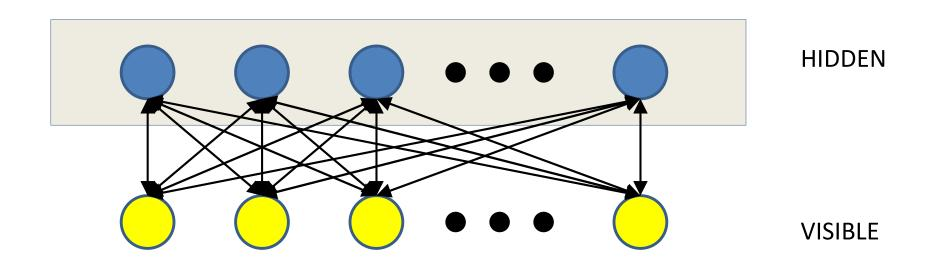
$$\frac{\partial \log p(v)}{\partial w_{ii}} = \langle v_i h_j \rangle^0 - \langle v_i h_j \rangle^1$$

 This is sufficient to give you a good estimate of the gradient

#### **Restricted Boltzmann Machines**

- Excellent generative models for binary (or binarized) data
- Can also be extended to continuous-valued data
  - "Exponential Family Harmoniums with an Application to Information Retrieval", Welling et al., 2004
- Useful for classification and regression
  - How?
  - More commonly used to pretrain models

#### **Continuous-values RBMs**



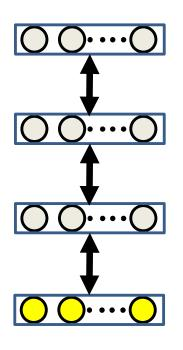
**HIDDEN** 

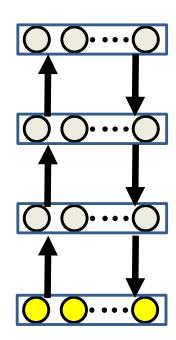
$$z_i = \sum_j w_{ji} v_i + b_i$$
  $P(h_i = 1) = \frac{1}{1 + e^{-z_i}}$ 

 $y_i = \sum_i w_{ji} h_i + b_i$ 

$$P(v_i) = r(y_i)exp(y_i)$$

#### Other variants





- Left: "Deep" Boltzmann machines
- Right: Helmholtz machine
  - Trained by the "wake-sleep" algorithm

### Topics missed...

- Other algorithms for Learning and Inference over RBMs
  - Mean field approximations
- RBMs as feature extractors
  - Pre training
- RBMs as generative models
- More structured DBMs

•